

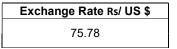
COFFEE BOARD: BENGALURU

Daily Coffee Market Report Thursday March 03, 2022

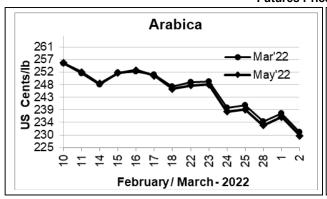
Bany Conce marker report marcaey march co, 2022									
Futures Prices 02.03.2022									
ICE (New York)- Arabica F	Price	LIFFE(London) – Robusta Price						
Month	US cents / Ib	Rs/ K g	Month	onth US \$ / tonne and cents / lb in brackets					
Mar – 2022	230.45	385.00	Mar - 2022	2179 (98.84)	165.12				
May – 2022	229.20	382.92	May - 2022	2030 (92.08)	153.83				
July – 2022	228.15	381.16	July - 2022	2002 (90.81)	151.71				

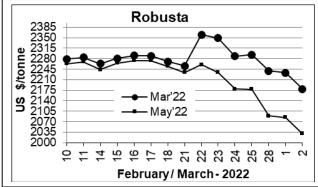
ICO Group Indicator price on 01.03.2022 and previous price in brackets

Other Mil	d Arabica	Robusta					
US Cents/lb	Rs/Kg	US Cents/lb	Rs/ K g				
264.95 (272.50)	442.64 (452.31)	103.17 (103.22)	172.36 (171.33)				
•	•	Futures Price Trend					









Market Analysis

ICE Coffee prices on Wednesday posted moderate losses, with arabica falling to a 5-week low and robusta dropping to a 1-month low. ICE May Arabica coffee closed down 6.80 cents/lb or 2.88% at 229.20 cents/lb. May Robusta coffee closed down \$54 or 2.59% at \$2,030 a tonne.

Differentials:	Ar. Plant. A	Ar.Chy.AB	Rob.Pmt.AB	Rob.Chy.AB				
	NY +10 to +12	NY -45 to -50	LIFFE +400 to +450	LIFFE -0 to -25				
ICTA Auction Prices Rs/Kg as on 24.02.2022								

Grade	MNEB	AA	PB	Α	AB	В	С	BBB	AAA
New Season 2021-202	22								
Arabica Plantation				426.50		420.50	395.70		
Arabica Cherry		377.00	300.00	375.00	335.00		260.00		
	RKR	Α	PB	AA	AB	В	С	BBB	AAA
Robusta Parchment									
Robusta Cherry									

Raw Coffee Price (Karnataka) as on 02.03.2022 in Rs/50 Kg (New Crop)

Ar.Pmt	Ar.Chy	Rob.Pmt	Rob.Chy	
15700 - 16000	7550 - 7800	7850 - 8200	3800 - 4000	

	Export update: From 1st January 2022 to 02nd March 2022 (in metric tonnes)								
	INDIAN COFFEE	Ar.Pmt	Ar.Chy	Rob.Pmt	Rob.Chy	Roasted seeds	R&G	Instant	Total
1	Provisional exports (Indian coffee)	8155	2774	4666	35961	22	65	4879	56522
2	Provisional exports corresponding period last year	9460	2922	2611	20835	12	51	8065	43956
3	Provisional re-exports	0	0	0	0	0	0	15458	15458
4	Provisional re-exports corresponding period last year	0	0	0	0	0	0	10505	10506
5	Total provisional exports (1+3)	8155	2774	4666	35961	22	65	20337	71980
6	Total provisional exports corresponding period last year (2+4)	9460	2922	2611	20835	12	52	18570	54462

Disclaimer: The Board neither guarantees the accuracy of the information nor accept any liability whatsoever for any direct or consequential loss arising from the use of this report