


## **COFFEE BOARD: BENGALURU**

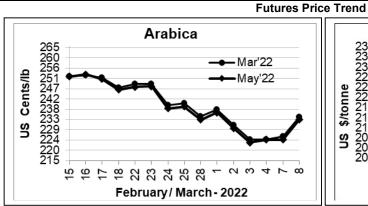
## Daily Coffee Market Report Wednesday March 09, 2022

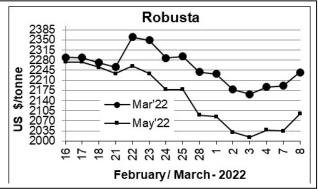
Bany Conce market report Wearlesday march 00, 2022										
Futures Prices 08.03.2022										
ICE (New York)- Arabica Price LIFFE(London) – Robusta Price										
Month	US cents / Ib	Rs/Kg	Month	US \$ / tonne and cents / lb in brackets	Rs/Kg					
Mar – 2022	234.05	396.80	Mar - 2022	2238 (101.51)	172.10					
May - 2022	232.90	394.85	May - 2022	2094 (94.98)	161.03					
July – 2022	231.70	392.81	July - 2022	2071 (93.94)	159.26					

ICO Group Indicator price on 07.03.2022 and previous price in brackets

	Other Mile	d Arabica	Robusta			
US Cents/Ib Rs/Kg		US Cents/lb	Rs/ <b>K</b> g			
	258.60 (258.56)	438.42 (435.56)	100.92 (101.00)	171.10 (170.14)		







## **Market Analysis**

ICE Coffee prices Tuesday rallied sharply on concern that excessive dryness in Brazil may reduce the country's coffee production. ICE May Arabica coffee closed up 8.65 cents/lb or 3.86% at 232.90 cents/lb. May Robusta coffee closed up \$59 or 2.90% at \$2,094 a tonne.

Diff. (1.1	Ar. Plant. A	Ar.Chy.AB	Rob.Pmt.AB	Rob.Chy.AB				
Differentials:	NY +10 to +12	NY -45 to -50	LIFFE +400 to +450	LIFFE -0 to -25				
ICTA Auction Prices Rs/Kg as on 03.03.2022								

Grade	MNEB	AA	PB	Α	AB	В	С	BBB	AAA
New Season 2021-202	New Season 2021-2022								
Arabica Plantation									
Arabica Cherry		376.00	310.00	375.50	330.50		266.50	206.50	
	RKR	Α	PB	AA	AB	В	С	BBB	AAA
Robusta Parchment									
Robusta Cherry									

Raw Coffee Price (Karnataka) as on 02.03.2022 in Rs/50 Kg (New Crop)

Ar.Pmt	Ar.Chy	Rob.Pmt	Rob.Chy		
15700 - 16000	7550 - 7800	7850 - 8200	3800 - 4000		

	Export update: From 1st January 2022 to 08th March 2022 (in metric tonnes)								
	INDIAN COFFEE	Ar.Pmt	Ar.Chy	Rob.Pmt	Rob.Chy	Roasted seeds	R&G	Instant	Total
1	Provisional exports (Indian coffee)	8818	3026	5296	41633	22	68	5280	64144
2	Provisional exports corresponding period last year	10169	3094	3265	23636	12	52	8397	48625
3	Provisional re-exports	0	0	0	0	0	0	17332	17332
4	Provisional re-exports corresponding period last year	0	0	0	0	0	0	12440	12440
5	Total provisional exports (1+3)	8818	3026	5296	41633	22	68	22612	81476
6	Total provisional exports corresponding period last year (2+4)	10169	3094	3265	23636	12	52	20837	61065

Disclaimer: The Board neither guarantees the accuracy of the information nor accept any liability whatsoever for any direct or consequential loss arising from the use of this report