
## **COFFEE BOARD: BENGALURU**

Daily Coffee Market Report Tuesday March 16, 2021

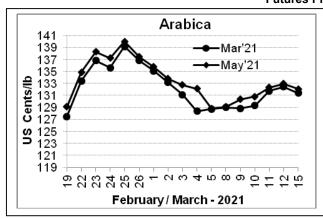
Futures Prices 15.03.2021									
ICE (	New York)- Arabica	Price	LI	LIFFE(London) – Robusta Price					
Month US cents / Ib		Rs/Kg	Month	US \$ / tonne in br	Rs/ <b>Kg</b>				
Mar - 2021	131.45	210.62	Mar – 2021	1374	(62.32)	99.86			
May - 2021	132.10	211.67	May - 2021	1388	(62.96)	100.88			
July - 2021	134.10	214.87	July – 2021	1412	(64.05)	102.62			

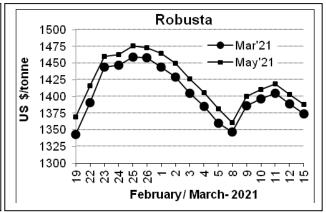
ICO Group Indicator price on 12.03.2021 and previous price in brackets

Other Mil	d Arabica	Robusta			
US Cents/lb Rs/Kg		US Cents/lb	Rs/ <b>K</b> g		
169.89 (169.29)	272.22 (271.26)	74.03 (74.64)	118.62 (119.60)		



## **Futures Price Trend**





## **Market Analysis**

ICE Coffee prices on Monday gave up an early advance and moved lower on rain in Brazil and fell back from a 1-1/2 week high on Monday. ICE May Arabica coffee closed down 0.90 cents/lb or 0.68% at 132.10 cents/lb and ICE May Robusta coffee closed down at \$15 or 1.07% at \$1,388 a tonne.

Diffe we walled a	Ar. Plant. A	Ar.Chy.AB	Rob.Pmt.AB	Rob.Chy.AB
Differentials:	NY +35 to +37	NY -20 to -25	LIFFE +575 to +600	LIFFE +300 to +325

ICTA Auction Prices Rs/Kg as on 10.03.2021

Grade	MNEB	AA	PB	A	AB	В	С	BBB
New Season 2020-2021								
Arabica Plantation		280.00	229.00	258.00		233.00		
Arabica Cherry								
	RKR	Α	PB	AA	AB	В	С	BBB
Robusta Parchment								
Robusta Cherry								

Raw Coffee Price (Karnataka) as on 12.03.2021 in Rs/50 Kg (New Crop)

Ar.Pmt	Ar.Chy	Rob.Pmt	Rob.Chy				
9800 - 10100	3850 - 4000	5150 - 5400	2950 - 3100				

	Export update: From 1st January 2021 to 15th March 2021 (in metric tonnes)								
	INDIAN COFFEE	Ar.Pmt	Ar.Chy	Rob.Pmt	Rob.Chy	Roasted seeds	R & G	Instant	Total
1	Provisional exports (Indian coffee)	11542	3518	3936	28926	12	56	9100	57089
2	Provisional exports corresponding period last year	9595	3757	5416	31739	18	47	2596	53168
3	Provisional re-exports	0	1	0	0	0	0	15093	15095
4	Provisional re-exports corresponding period last year	5	0	0	0	0	0	20794	20799
5	Total provisional exports (1+3)	11542	3519	3936	28927	12	56	24193	72184
6	Total provisional exports corresponding period last year (2+4)	9600	3757	5416	31739	18	47	23391	73967

Disclaimer: The Board neither guarantees the accuracy of the information nor accept any liability whatsoever for any direct or consequential loss arising from the use of this report