
COFFEE BOARD: BENGALURU

Daily Coffee Market Report Thursday July 01, 2021

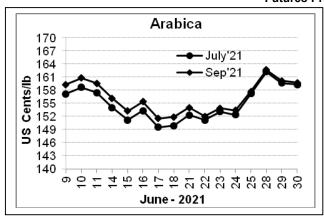
	-	Futures	Prices 30.06.2021	-			
ICE (New York)- Arabica	Price	LIFFE(London) – Robusta Price				
Month	US cents / Ib	Rs/ K g	Month	US \$ / tonne and cents / lb in brackets		Rs/Kg	
July – 2021	159.35	261.16	July – 2021	1721	(78.06)	127.94	
Sep – 2021	159.75	261.82	Sep – 2021	1705	(77.34)	126.75	
Dec – 2021	162.65	266.57	Nov – 2021	1712	(77.66)	127.27	

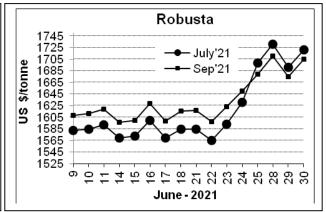
ICO Group Indicator price on 29.06.2021 and previous price in brackets

Other Mil	d Arabica	Robusta				
US Cents/lb Rs/Kg		US Cents/lb	Rs/ K g			
195.04 (195.40)	319.65 (319.90)	86.85 (88.25)	142.34 (144.48)			



Futures Price Trend





Market Analysis

ICE Coffee prices on Wednesday settled mixed, while Arabica coffee posts modest losses after the Brazilian real falls to a 1-week low. ICE Sep Arabica coffee closed down 0.45 cents/lb or 0.28% at 159.75 cents/lb. Sep Robusta coffee closed up at \$30 or 1.79% at \$1,705 a tonne.

Differentials.	Ar. Plant. A	Ar.Chy.AB	Rob.Pmt.AB	Rob.Chy.AB
Differentials:	NY +18 to +20	NY -40 to -43	LIFFE +400 to +425	LIFFE +200 to +225

ICTA Auction Prices Rs/Kg as on 22.04.2021

Grade	MNEB	AA	PB	Α	AB	В	С	BBB
New Season 2020-202	21							
Arabica Plantation		293.00		261.00		233.00	213.00	136.56
Arabica Cherry								
	RKR	Α	PB	AA	AB	В	С	BBB
Robusta Parchment								
Robusta Cherry								

Raw Coffee Price (Karnataka) as on 30.06.2021 in Rs/50 Kg (New Crop)

	, ,	0 \ 17			
Ar.Pmt	Ar.Chy	Rob.Pmt	Rob.Chy		
10950 - 11200	4400 - 4700	5350 - 5700	3150 - 3300		

Export update: From 1st January 2021 to 30th Jui						June 2021 (in metric tonnes)			
	INDIAN COFFEE	Ar.Pmt	Ar.Chy	Rob.Pmt	Rob.Chy	Roasted seeds	R&G	Instant	Total
1	Provisional exports (Indian coffee)	27572	7806	14089	83087	25	112	12950	145641
2	Provisional exports corresponding period last year	21630	8003	17170	78039	27	88	6250	131208
3	Provisional re-exports	0	1	0	0	0	1	47116	47119
4	Provisional re-exports corresponding period last year	5	0	0	0	0	0	42663	42668
5	Total provisional exports (1+3)	27572	7807	14089	83087	25	113	60066	192759
6	Total provisional exports corresponding period last year (2+4)	21635	8003	17170	78039	27	88	48913	173876

Disclaimer: The Board neither guarantees the accuracy of the information nor accept any liability whatsoever for any direct or consequential loss arising from the use of this report