COFFEE BOARD: BENGALURU

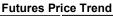
Daily Coffee Market Report Wednesday, August 02, 2017

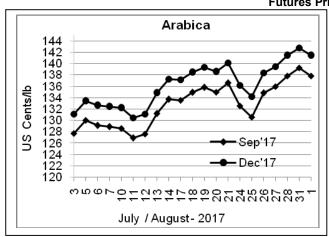
Daily Collect Market Report Froundsday, 7 kagast 62, 2011									
Futures Prices 01.08.2017									
ICE (New	/ York)- Arabica- US	cents / lb	LIFFE(London) – Robusta -US \$ / tonne and cents / lb in brackets (10 MT contract)						
Month	Price	Prev. Price	Month	Price	Prev. Price				
Sep – 2017	137.85	139.25	Sep – 2017	2110 (95.71)	2123 (96.30)				
Dec – 2017 141.40 14		142.75	Nov – 2017	2104 (95.44)	2114 (95.89)				
Mar – 2018	144.95	146.30	Jan – 2018	2083 (94.48)	2090 (94.80)				

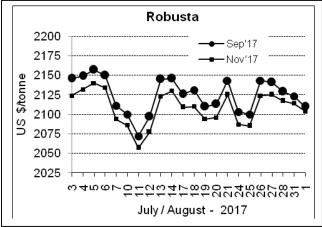
ICO Group Indicator price on 31.07.2017 and previous price in brackets

Other Mil	d Arabica	Robusta				
US Cents/lb Rs/kg		US C	ents/lb	Rs/kg		
154.53 (155.41)	218.27 (219.55)	105.21	(105.09)	148.61 (148.46)		

Exchange Rate Rs/ US \$					
64.07					







Market Analysis

ICE Arabica coffee futures fell from a 3-1/2 month high on Tuesday, pressured by technical resistance following a four-day rally. ICE September arabica coffee futures settled down 1.4 cent, or 1 percent, at \$1.3785 per lb, after hitting \$1.3955, the spot contract's highest since April 20. September robusta coffee futures settled down \$13, or 0.6 percent, at \$2,110 per tonne.

Ar. Plant. A		Ar.Chy.AB	Rob.Pmt.AB	Rob.Chy.AB	
Differentials:	NY +18 to +20	NY -15 to -17	LIFFE +475 to +500	LIFFE +40 to +50	

ICTA Auction Prices Rs/Kg as on 22.06.2017

Grade	MNEB	AA	PB	Α	AB	В	С	BBB
Arabica Plantation								
Arabica Cherry		208.00		206.00	156.00		134.00	115.00
	RKR	Α	PB	AA	AB	В	С	BBB
Robusta Parchment	161.00		153.00				140.00	
Robusta Cherry								

Raw Coffee Price (Karnataka) as on 31.07.2017 in Rs/50 kg

Ar.Pmt	Ar.Chy	Rob.Pmt	Rob.Chy
7800 - 7950	4100 - 4350	6350 - 6450	3200 - 3500

Е	Export update: From 1st January 2017 to 01st August 2017 (in metric tonnes)									
	INDIAN COFFEE	Ar.Pmt	Ar.Chy	Rob.Pmt	Rob.Chy	Roasted seeds	R&G	Instant	Total	
1	Provisional exports (Indian coffee)	26001	8875	21077	115276	25	169	31670	203092	
2	Provisional exports corresponding period last year	31950	8407	19119	112279	25	130	14432	186342	
3	Provisional re-exports	0	14	40	0	0	0	32239	32292	
4	Provisional re-exports corresponding period last year	0	0	0	0	0	91	45994	46084	
5	Total provisional exports (1+3)	26001	8888	21116	115276	25	169	63909	235384	
6	Total provisional exports corresponding period last year (2+4)	31950	8407	19119	112279	25	220	60426	232426	

Disclaimer: The Board neither guarantees the accuracy of the information nor accept any liability whatsoever for any direct or consequential loss arising from the use of this report