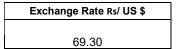
COFFEE BOARD: BENGALURU

Daily Coffee Market Report, Tuesday, June 11, 2019

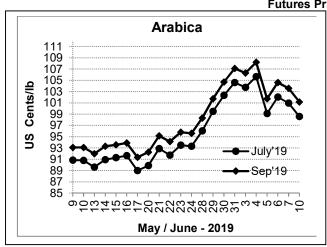
Futures Prices 10.06.2019								
ICE	(New York)- Arabica	Price	LIFFE(London) – Robusta Price					
Month US cents / Ib		Rs/kg	Month	US \$ / tonne and cents / lb in brackets (10 MT contract)	Rs/kg			
July – 2019	98.60	150.64	July – 2109	1415 (64.18)	98.06			
Sep – 2019	101.15	154.54	Sep – 2019	1441 (65.36)	99.86			
Dec – 2019	104.90	160.27	Nov – 2019	1463 (66.36)	101.39			

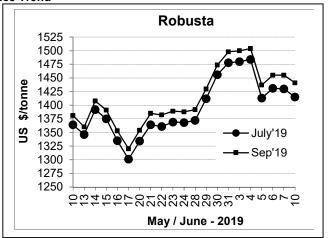
ICO Group Indicator price on 07.06.2019 and previous price in brackets

Other Mil	d Arabica	Robusta			
US Cents/lb Rs/kg		US Cents/lb	Rs/kg		
129.90 (130.91)	198.46 (200.00)	75.06 (75.06)	114.68 (114.68)		









Market Analysis

ICE Arabica coffee futures fell on Monday, as a weak Brazilian currency and upcoming options expiry pressured the market. ICE July arabica coffee settled down 2.35 cents, or 2.3%, at 98.60 cents per lb after trading as low as 98.00. July robusta coffee settled down \$15, or 1.1%, at \$1,415 per tonne.

	Ar. Plant. A		Rob.Pmt.AB	Rob.Chy.AB	
Differentials:	NY +27 to +30	NY -12 to -15	LIFFE +1400 to +1450	LIFFE +475 to +550	

ICTA Auction Prices Rs/Kg as on 06.06.2019

Grade	MNEB	AA	PB	Α	AB	В	С	BBB
Arabica Plantation		228.00						115.00
Arabica Cherry					142.16			111.50
	RKR	Α	PB	AA	AB	В	С	BBB
Robusta Parchment			165.00		200.00		145.00	136.20
Robusta Cherry								

Raw Coffee Price (Karnataka) as on 07.06.2019 in Rs/50 kg (New Crop)

Ar.Pmt	Ar.Chy	Rob.Pmt	Rob.Chy	
7600 - 7700	3600 - 3700	7700 - 7750	3400 - 3450	

Е	Export update: From 1st January 2019 to 10th June 2019 (in metric tonnes)								
	INDIAN COFFEE	Ar.Pmt	Ar.Chy	Rob.Pmt	Rob.Chy	Roasted seeds	R&G	Instant	Total
1	Provisional exports (Indian coffee)	25429	6694	20627	88607	24	79	9779	151239
2	Provisional exports corresponding period last year	26728	8010	13995	87289	43	131	13327	149521
3	Provisional re-exports	0	0	0	0	0	0	38894	38894
4	Provisional re-exports corresponding period last year	0	0	0	0	0	0	40672	40672
5	Total provisional exports (1+3)	25429	6694	20627	88607	24	79	48672	190133
6	Total provisional exports corresponding period last year (2+4)	26728	8010	13995	87289	43	131	53998	190193

Disclaimer: The Board neither guarantees the accuracy of the information nor accept any liability whatsoever for any direct or consequential loss arising from the use of this report