


# **COFFEE BOARD: BENGALURU**

## Daily Coffee Market Report Wednesday December 29, 2021

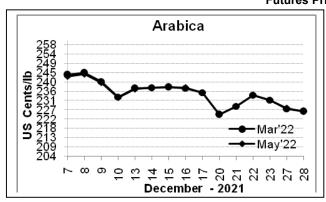
Buny Conce market report weatherday Becomber 20, 2021										
	Futures Prices 28.12.2021									
ICE (	New York)- Arabica	Price	LI	LIFFE(London) – Robusta Price						
Month US cents / Ib		Rs/Kg	Month	US \$ / tonne and cents / lb in brackets	Rs/Kg					
Mar – 2022	227.05	374.77	Jan - 2022	2460 (111.58)	183.86					
May - 2022	227.10	374.85	Mar - 2022	2343 (106.28)	175.12					
July – 2022	226.55	373.94	May - 2022	2292 (103.96)	171.30					

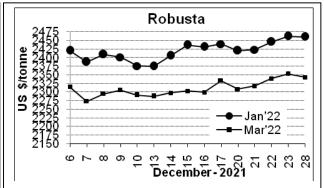
ICO Group Indicator price on 28.12.2021 and previous price in brackets

Other Mil	d Arabica	Robusta				
US Cents/lb	Rs/Kg	US Cents/lb	Rs/Kg			
259.23 (263.63) 427.14 (436.43)		113.45 (113.18)	186.94 (187.36 )			



#### **Futures Price Trend**





## **Market Analysis**

ICE Coffee prices on Tuesday extended Monday's losses on continued concern about reduced coffee demand as the omicron Covid variant sweeps the globe. ICE March Arabica coffee closed down 1.45 cents/lb or 0.64% at 227.05 cents/lb. Jan Robusta coffee closed down \$10 or 0.42% at \$2,460 a tonne

Differentials:	Ar. Plant. A	Ar.Chy.AB	Rob.Pmt.AB	Rob.Chy.AB	
	NY +5 to +8	NY -60 to -70	LIFFE +100 to +150	LIFFE -25 to -50	

### ICTA Auction Prices Rs/Kg as on 22.12.2021

Grade	MNEB	AA	PB	Α	AB	В	С	BBB	AAA
New Season 2020-2021									
Arabica Plantation									
Arabica Cherry							174.00	170.00	
	RKR	Α	PB	AA	AB	В	С	BBB	AAA
Robusta Parchment									
Robusta Cherry		160.00	155.00	170.00	156.00		152.00	151.06	173.00

## Raw Coffee Price (Karnataka) as on 28.12.2021 in Rs/50 Kg (New Crop)

Ar.Pmt	Ar.Chy	Rob.Pmt	Rob.Chy		
14800 - 15400	6300 - 6600	6000 - 6350	3700 - 3900		

	Export update: From 1st January 2021 to 28th December 2021 (in metric tonnes)								
	INDIAN COFFEE	Ar.Pmt	Ar.Chy	Rob.Pmt	Rob.Chy	Roasted seeds	R&G	Instant	Total
1	Provisional exports (Indian coffee)	37687	12317	28819	193303	85	274	29438	301925
2	Provisional exports corresponding period last year	30259	11545	28497	135458	62	250	16358	222428
3	Provisional re-exports	0	3	0	0	0	3	92241	92246
4	Provisional re-exports corresponding period last year	5	0	0	0	0	2	81907	81914
5	Total provisional exports (1+3)	37687	12320	28819	193303	85	277	121679	394171
6	Total provisional exports corresponding period last year (2+4)	30264	11545	28497	135458	62	251	98265	304342

Disclaimer: The Board neither guarantees the accuracy of the information nor accept any liability whatsoever for any direct or consequential loss arising from the use of this report