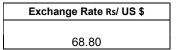
COFFEE BOARD: BENGALURU

Daily Coffee Market Report Wednesday August 08, 2018

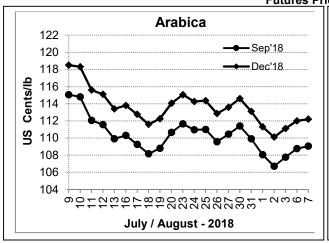
Futures Prices 07.08.2018								
ICE (New	York)- Arabica- US	cents / lb	LIFFE(London) – Robusta -US \$ / tonne and cents / lb in brackets (10 MT contract)					
Month Price		Prev. Price	Month	Price	Prev. Price			
Sep – 2018	109.05	108.75	Sep – 2018	1668 (75.66)	1682 (76.29)			
Dec- 2018 112.20 112.00		112.00	Nov – 2018	1648 (74.75)	1652 (74.93)			
Mar – 2019	115.55	115.50	Jan – 2019	1646 (74.66)	1648 (74.75)			

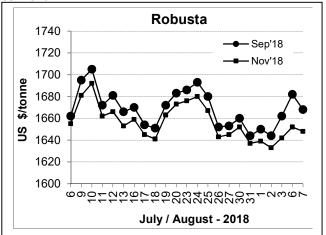
ICO Group Indicator price on 06.08.2018 and previous price in brackets

Other Mil	Robusta			
US Cents/lb	US C	ents/lb	Rs/kg	
130.55 (128.29)	198.05 (194.25)	83.49	(83.49)	126.64 (126.41)









Market Analysis

ICE September arabica coffee futures settled up 0.30 cents at \$1.0905 per lb. Prices were supported by concerns that the significant rainfall over the weekend in Brazil could cause premature crop flowering, potentially reducing production. This also raised expectations for short-covering. September robusta coffee futures settled down \$14 at \$1,668 per tonne.

	Ar. Plant. A	Ar.Chy.AB	Rob.Pmt.AB	Rob.Chy.AB
Differentials:	NY +10 to +13	NY -12 to -15	LIFFE +1400 to +1500	LIFFE +325 to +350

ICTA Auction Prices Rs/Kg as on 02.08.2018

Grade	MNEB	AA	PB	Α	AB	В	С	BBB
Arabica Plantation				200.00		170.00	160.00	95.00
Arabica Cherry		-			164.00		110.00	97.00
	RKR	Α	PB	AA	AB	В	С	BBB
Robusta Parchment	198.00		184.00					
Robusta Cherry			138.00	146.50	140.00		134.76	118.50

Raw Coffee Price (Karnataka) as on 07.08.2018 in Rs/50 kg (New Crop)

Ar.Pmt		Ar.Chy	Rob.Pmt	Rob.Chy		
	6600 - 6800	3600 - 3750	6500 - 7500	3300 - 3400		

Ε	Export update: From 1 st January 2018 to 07 th August 2018 (in metric tonnes)									
	INDIAN COFFEE	Ar.Pmt	Ar.Chy	Rob.Pmt	Rob.Chy	Roasted seeds	R&G	Instant	Total	
1	Provisional exports (Indian coffee)	32553	9473	19244	112299	47	166	16862	190644	
2	Provisional exports corresponding period last year	26337	8768	21579	117506	24	152	30513	204879	
3	Provisional re-exports	0	0	0	0	0	0	55764	55765	
4	Provisional re-exports corresponding period last year	0	14	40	0	0	0	32484	32537	
5	Total provisional exports (1+3)	32553	9473	19244	112299	47	167	72626	246409	
6	Total provisional exports corresponding period last year (2+4)	26337	8782	21618	117506	24	152	62997	237416	

Disclaimer: The Board neither guarantees the accuracy of the information nor accept any liability whatsoever for any direct or consequential loss arising from the use of this report