
COFFEE BOARD: BENGALURU

Daily Coffee Market Report Wednesday February 03 2021

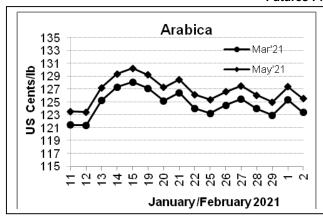
Futures Prices 02.02.2021								
ICE (New York)- Arabica	Price	LIFFE(London) – Robusta Price					
Month US cents / Ib		Rs/ K g	Month	US \$ / tonne in br	Rs/Kg			
Mar - 2021 123.40		198.65	Mar – 2021	1299 (58.92)		94.85		
May - 2021 125.55		202.11	May - 2021	1318	(59.78)	96.24		
July - 2021	127.50	205.25	July – 2021	1332	(60.42)	97.26		

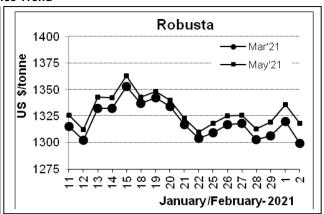
ICO Group Indicator price on 01.02.2021 and previous price in brackets

Other Mil	d Arabica	Robusta				
US Cents/lb	Rs/ K g	US Cents/lb	Rs/ K g			
164.38 (161.58)	264.62 (259.86)	71.23 (70.42)	114.67 (113.25)			



Futures Price Trend





Market Analysis

Coffee prices on Tuesday fell back on news of ample supplies from Brazil. ICE March Arabica coffee closed down 1.95 cents/lb or 1.56% at 123.40 cents/lb. March Robusta coffee closed down at \$21 or 1.59% at \$1,299 a tonne.

Differentiales	Ar. Plant. A	Ar.Chy.AB	Rob.Pmt.AB	Rob.Chy.AB
Differentials:	NY +50 to +52	NY -20 to -25	LIFFE +700 to +750	LIFFE +375 to +400

ICTA Auction Prices Rs/Kg as on 28.01.2021

Grade	MNEB	AA	PB	Α	AB	В	С	BBB
New Season 2020-2021								
Arabica Plantation		283.00	243.00	271.00		233.00	194.00	
Arabica Cherry								
Season 2019-2020								
Arabica Plantation			-					
Arabica Cherry								
	RKR	Α	PB	AA	AB	В	С	BBB
Robusta Parchment								
Robusta Cherry							125.00	110.00

Raw Coffee Price (Karnataka) as on 01.02.2021 in Rs/50 Kg (New Crop)

· · · · · · · · · · · · · · · · · · ·							
Ar.Pmt	Ar.Chy	Rob.Pmt	Rob.Chy				
10000 - 10300	3850 - 4100	5000 - 5600	3000 - 3300				

Export update: From 1st January 2021 to 02nd				February 2021 (in metric tonnes)					
	INDIAN COFFEE	Ar.Pmt	Ar.Chy	Rob.Pmt	Rob.Chy	Roasted seeds	R&G	Instant	Total
1	Provisional exports (Indian coffee)	3791	1363	958	6509	3	24	4527	17176
2	Provisional exports corresponding period last year	2249	1155	435	6820	4	7	1148	11818
3	Provisional re-exports	0	0	0	0	0	0	5438	5438
4	Provisional re-exports corresponding period last year	5	0	0	0	0	0	8823	8828
5	Total provisional exports (1+3)	3791	1363	958	6509	3	24	9965	22614
6	Total provisional exports corresponding period last year (2+4)	2254	1155	435	6820	4	7	9971	20645

Disclaimer: The Board neither guarantees the accuracy of the information nor accept any liability whatsoever for any direct or consequential loss arising from the use of this report