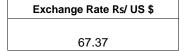
COFFEE BOARD: BENGALURU Daily Coffee Market Report Wednesday, July 27, 2016

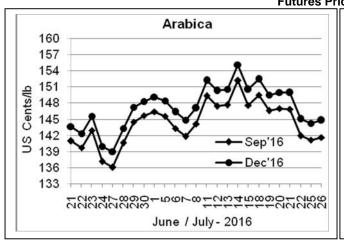
Futures Prices 26.07.2016								
ICE (Nev	v York)- Arabica- US		LIFFE(London) – Robusta -US \$ / tonne and cents / lb in brackets (10 MT contract)					
Month Price		Prev. Price	Month	Price	Prev. Price			
Sep – 2016	141.60	141.10	July – 2016	1803 (81.78)	1778 (80.65)			
Dec – 2016 144.75		144.20	Sep - 2016	1811 (82.15)	1786 (81.01)			
Mar – 2017	147.65	147.05	Nov – 2016	1834 (83.19)	1808 (82.01)			

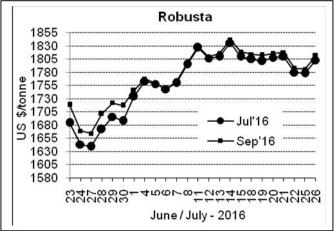
ICO Group Indicator price on 25.07.2016 and previous price in brackets

Other Mil	d Arabica	Robusta			
US Cents/lb	Rs/kg	US Cents/lb	Rs/kg		
166.74 (168.75)	247.65 (250.15)	89.54 (90.25)	132.99 (133.79)		









Market Analysis

ICE Arabica coffee futures were little changed and lacking direction as good harvest weather was forecast in top grower Brazil and temperatures were expected to remain above frost levels through next week. ICE September arabica coffee futures settled up 0.5 cent, or 0.4 percent, at \$1.416 per lb. September robusta coffee futures settled up \$25, or 1.4 percent, at \$1,811 per tonne.

	Ar. Plant. A	Ar.Chy.AB	Rob.Pmt.AB	Rob.Chy.AB	
Differentials:	NY +2 to +5	NY -30 to -35	LIFFE +500 to +550	LIFFE +170 to +180	

ICTA Auction Prices Rs/Kg as on 21.07.2016 (2015-16 season crop)

Grade	MNEB	AA	PB	Α	AB	В	С	BBB		
Arabica Plantation		241.00						121.00		
Arabica Cherry		178.00	148.00		163.50		124.00	116.30		
	RKR	Α	PB	AA	AB	В	С	BBB		
Robusta Parchment										
Robusta Cherry			127.00		130.00		123.00	113.00		

Raw Coffee Price (Karnataka) as on 26.07.2016 in Rs/50 kg

Ar.Pmt	Ar.Chy	Rob.Pmt	Rob.Chy		
8150 - 8200	3600 - 3750	5700 - 5800	3050 - 3150		

Е	Export update: From 1 st January 2016 to 26 th July 2016 (in metric tonnes)									
	INDIAN COFFEE	Ar.Pmt	Ar.Chy	Rob.Pmt	Rob.Chy	Roasted seeds	R & G	Instant	Total	
1	Provisional exports (Indian coffee)	31637	8373	18726	109641	25	130	14393	182925	
2	Provisional exports corresponding period last year	24867	8118	23602	83330	15	176	16386	156495	
3	Provisional re-exports	0	0	0	0	0	91	45449	45540	
4	Provisional re-exports corresponding period last year	0	0	0	0	119	150	36496	36766	
5	Total provisional exports (1+3)	31637	8373	18726	109641	25	221	59842	228464	
6	Total provisional exports corresponding period last year (2+4)	24867	8118	23602	83330	134	327	52882	193261	

Disclaimer: The Board neither guarantees the accuracy of the information nor accept any liability whatsoever for any direct or consequential loss arising from the use of this report