
## **COFFEE BOARD: BENGALURU**

Daily Coffee Market Report Wednesday, May 17, 2017

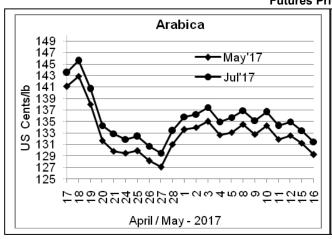
Bany Conce market Report Weanesday, may 17, 2017									
Futures Prices 16.05.2017									
ICE (New	/ York)- Arabica- US	cents / lb	LIFFE(London) – Robusta -US \$ / tonne and cents / lb in brackets (10 MT contract)						
Month	Price	Prev. Price	Month	Price	Prev. Price				
May – 2017	129.25	131.25	May – 2017	1931 (87.59)	1941 (88.04)				
July – 2017	131.45	133.45	July – 2017	1959 (88.86)	1969 (89.31)				
Sep – 2017	133.85	135.80	Sep – 2017	1980 (89.81)	1989 (90.22)				

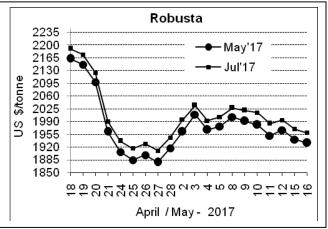
ICO Group Indicator price on 15.05.2017 and previous price in brackets

Other Mil	d Arabica	Robusta			
US Cents/lb	Rs/kg	US Cents/lb		Rs/kg	
150.41 (151.66)	212.49 (214.39)	97.60 (	98.68)	137.88 (139.49)	



## **Futures Price Trend**





## **Market Analysis**

ICE July arabica coffee futures settled down 2 cents, or 1.5 percent, at \$1.3145 per lb. July robusta coffee futures settled down \$10, or 0.5 percent, at \$1,959 per tonne.

	Ar. Plant. A	Ar.Chy.AB	Rob.Pmt.AB	Rob.Chy.AB					
Differentials:	NY +16 to +18	NY -20 to -22	LIFFE +525 to +550	LIFFE +80 to +90					
ICTA Austion Prices Be/Kg as on 14 05 2017									

Grade	MNEB	AA	PB	Α	AB	В	С	BBB
Arabica Plantation	239.70	233.75	200.85	218.00			177.00	130.00
Arabica Cherry					159.00			122.00
	RKR	Α	PB	AA	AB	В	С	BBB
Robusta Parchment	164.50		150.00	167.00	163.00		142.00	122.00
Robusta Cherry								

Raw Coffee Price (Karnataka) as on 15.05.2017 in Rs/50 kg

Ar.Pmt	Ar.Chy	Rob.Pmt	Rob.Chy		
7900 - 8075	4000 - 4200	6050 - 6150	3100 - 3350		

Е	Export update: From 1 <sup>st</sup> January 2017 to 16 <sup>th</sup> May 2017 (in metric tonnes)									
	INDIAN COFFEE	Ar.Pmt	Ar.Chy	Rob.Pmt	Rob.Chy	Roasted seeds	R&G	Instant	Total	
1	Provisional exports (Indian coffee)	17234	7159	11551	71761	16	115	17131	124969	
2	Provisional exports corresponding period last year	23060	6232	10762	72819	17	78	8458	121427	
3	Provisional re-exports	0	14	40	0	0	0	23832	23885	
4	Provisional re-exports corresponding period last year	0	0	0	0	0	5	29129	29134	
5	Total provisional exports (1+3)	17234	7173	11591	71761	16	115	40963	148854	
6	Total provisional exports corresponding period last year (2+4)	23060	6232	10762	72819	17	83	37588	150561	

Disclaimer: The Board neither guarantees the accuracy of the information nor accept any liability whatsoever for any direct or consequential loss arising from the use of this report