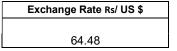
## **COFFEE BOARD: BENGALURU**

Daily Coffee Market Report Tuesday, April 25, 2017

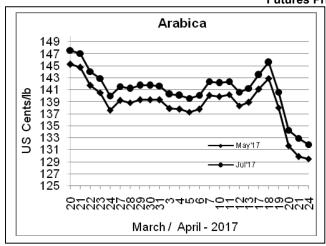
Futures Prices 24.04.2017								
ICE (New	/ York)- Arabica- US		LIFFE(London) – Robusta -US \$ / tonne and cents / lb in brackets (10 MT contract)					
Month	Price	Prev. Price	Month	Price	Prev. Price			
May – 2017	129.50	129.85	May – 2017	1906 (86.45)	1962 (88.99)			
July – 2017	131.90	132.90	July – 2017	1936 (87.82)	1990 (90.26)			
Sep – 2017	134.25	135.25	Sep - 2017	1953 (88.59)	2006 (90.99)			

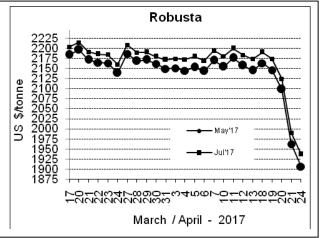
ICO Group Indicator price on 21.04.2017 and previous price in brackets

Other Mil	d Arabica	Robusta			
US Cents/lb Rs/kg		US Cents/lb	Rs/kg		
149.82 (151.51)	212.97 (215.68)	98.60 (104.76)	140.16 (149.13)		









## **Market Analysis**

ICE July arabica coffee futures settled down 1 cent, or 0.8 percent, at \$1.319 per lb, hovering just above Friday's 10-1/2-month low of \$1.3155. Robusta coffee futures slid to a 7-1/2-month low on Monday, on follow-through selling after the biggest one-day slump in six years on Friday. July robusta coffee futures settled down \$54, or 2.7 percent, at \$1,936 per tonne

	Ar. Plant. A	Ar.Chy.AB	Rob.Pmt.AB	Rob.Chy.AB
Differentials:	NY +16 to +18	NY -20 to -22	LIFFE +525 to +550	LIFFE +80 to +90

ICTA Auction Prices Rs/Kg as on 20.04.2017

Grade	MNEB	AA	PB	Α	AB	В	С	BBB
Arabica Plantation	253.00	248.00	215.00	222.50		198.00	180.50	133.50
Arabica Cherry			155.00		169.00		133.00	129.00
	RKR	Α	PB	AA	AB	В	С	BBB
Robusta Parchment								130.00
Robusta Cherry	-							

Raw Coffee Price (Karnataka) as on 24.04.2017 in Rs/50 kg

Ar.Pmt	Ar.Chy	Rob.Pmt	Rob.Chy		
8100 - 8200	4200 - 4300	6200 - 6300	3250 - 3400		

Е	Export update: From 1 <sup>st</sup> January 2017 to 24 <sup>th</sup> April 2017 (in metric tonnes)								
	INDIAN COFFEE	Ar.Pmt	Ar.Chy	Rob.Pmt	Rob.Chy	Roasted seeds	R&G	Instant	Total
1	Provisional exports (Indian coffee)	14488	6375	8827	57646	16	88	12919	100359
2	Provisional exports corresponding period last year	19904	4845	8226	59610	14	59	6827	99485
3	Provisional re-exports	0	14	40	0	0	0	22550	22603
4	Provisional re-exports corresponding period last year	0	0	0	0	0	5	25050	25055
5	Total provisional exports (1+3)	14488	6389	8867	57646	16	88	35469	122962
6	Total provisional exports corresponding period last year (2+4)	19904	4845	8226	59610	14	63	31877	124540

Disclaimer: The Board neither guarantees the accuracy of the information nor accept any liability whatsoever for any direct or consequential loss arising from the use of this report