
COFFEE BOARD: BENGALURU

Daily Coffee Market Report Monday, June 05, 2017

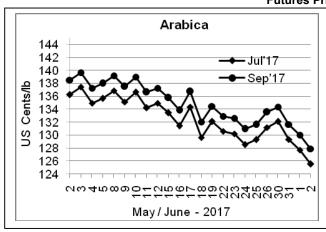
Futures Prices 02.06.2017								
ICE (New	/ York)- Arabica- US	cents / lb	LIFFE(London) – Robusta -US \$ / tonne and cents / lb in brackets (10 MT contract)					
Month Price		Prev. Price	Month	Price	Prev. Price			
July – 2017	125.55	127.70	July – 2017	1981 (89.86)	1981 (89.86)			
Sep – 2017	127.90	130.05	Sep – 2017	2002 (90.81)	2001 (90.76)			
Dec – 2017	131.45	133.55	Nov – 2017	2001 (90.76)	2001 (90.76)			

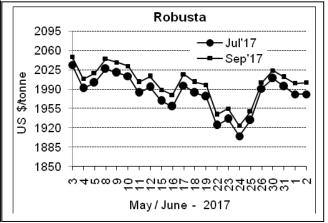
ICO Group Indicator price on 01.06.2017 and previous price in brackets

Other Mil	d Arabica	Robusta			
US Cents/lb Rs/kg		US Cents/lb	Rs/kg		
145.77 (147.04)	207.02 (208.99)	99.14 (99.00)	140.80 (140.71)		



Futures Price Trend





Market Analysis

ICE July arabica coffee futures settled down 2.15 cent, or 1.7 percent, at \$1.2555 per lb after dipping to a one-year low \$1.2525 amid according to the dealers that was technical weakness and weak buying in the cash market this week. July robusta coffee futures finished unchanged from the previous session at \$1,981 per tonne.

	Ar. Plant. A	Ar.Chy.AB	Rob.Pmt.AB	Rob.Chy.AB
Differentials:	NY +15 to +18	NY -20 to -25	LIFFE +550 to +575	LIFFE +100 to +125

ICTA Auction Prices Rs/Kg as on 01.06.2017

Grade	MNEB	AA	PB	Α	AB	В	С	BBB	
Arabica Plantation		220.00	191.26	210.00		190.00	165.00	119.00	
Arabica Cherry			148.50					120.00	
	RKR	Α	PB	AA	AB	В	С	BBB	
Robusta Parchment			148.50	160.00				113.00	
Robusta Cherry			124.00		125.00		121.50	117.50	

Raw Coffee Price (Karnataka) as on 05.06.2017 in Rs/50 kg

Ar.Pmt		Ar.Chy	Rob.Pmt	Rob.Chy		
	7650 - 7750	4000 - 4100	5975 - 6100	3050 - 3275		

Е	Export update: From 1st January 2017 to 02nd June 2017 (in metric tonnes)								
	INDIAN COFFEE	Ar.Pmt	Ar.Chy	Rob.Pmt	Rob.Chy	Roasted seeds	R&G	Instant	Total
1	Provisional exports (Indian coffee)	19998	7656	14321	81373	19	118	20867	144351
2	Provisional exports corresponding period last year	25902	7100	12903	84086	18	81	10081	140170
3	Provisional re-exports	0	14	40	0	0	0	25589	25642
4	Provisional re-exports corresponding period last year	0	0	0	0	0	48	33713	33761
5	Total provisional exports (1+3)	19998	7669	14360	81373	19	118	46456	169993
6	Total provisional exports corresponding period last year (2+4)	25902	7100	12903	84086	18	128	43794	173931

Disclaimer: The Board neither guarantees the accuracy of the information nor accept any liability whatsoever for any direct or consequential loss arising from the use of this report