
COFFEE BOARD: BENGALURU

Daily Coffee Market Report Thursday July 22, 2021

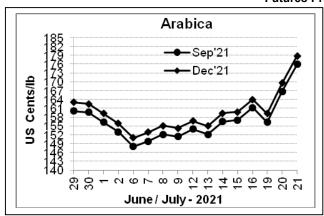
	•	Futures	Prices 21.07.2021	<u> </u>			
ICE (New York)- Arabica Price				LIFFE(London) – Robusta Price			
Month	US cents / lb	Rs/Kg	Month	US \$ / tonne in br	Rs/Kg		
Sep – 2021	176.00	288.84	July – 2021	1801	(81.69)	134.07	
Dec - 2021	178.90	293.60	Sep – 2021	1779	(80.69)	132.43	
Mar – 2022	181.05	297.12	Nov – 2021	1787	(81.06)	133.02	

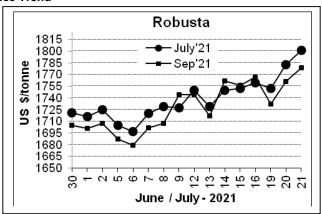
ICO Group Indicator price on 20.07.2021 and previous price in brackets

Other Mil	d Arabica	Robusta			
US Cents/lb	Rs/ K g	US Cents/lb	Rs/ K g		
201.36 (191.05)	330.46 (313.87)	90.25 (95.47)	148.11 (156.85)		



Futures Price Trend





Market Analysis

ICE Coffee prices on Wednesday closed sharply higher, with arabica soaring to a $5-\frac{1}{2}$ year nearest-futures high as frost in Brazil damages coffee crops. ICE Sep Arabica coffee closed up 9.20 cents/lb or 5.52% at 176.00 cents/lb. Sep Robusta coffee closed up \$18 or 1.02 % at \$1,779 a tonne.

Differentials:	Ar. Plant. A	Ar.Chy.AB	Rob.Pmt.AB	Rob.Chy.AB	
	NY +25 to +30	NY -25 to -30	LIFFE +350 to +400	LIFFE +175 to +200	

ICTA Auction Prices Rs/Kg as on 15.07.2021

Grade	MNEB	AA	PB	Α	AB	В	С	BBB
New Season 2020-202								
Arabica Plantation				300.00		284.20	275.00	150.56
Arabica Cherry								130.00
	RKR	Α	PB	AA	AB	В	С	BBB
Robusta Parchment			138.00					128.00
Robusta Cherry					135.50			

Raw Coffee Price (Karnataka) as on 20.07.2021 in Rs/50 Kg (New Crop)

Ar.Pmt	Ar.Chy	Rob.Pmt	Rob.Chy		
11000 - 11250	4400 - 4600	5500 - 5700	3250 - 3350		

	Export update: From 1st January 2021 to 21st July 2021 (in metric tonnes)								
	INDIAN COFFEE	Ar.Pmt	Ar.Chy	Rob.Pmt	Rob.Chy	Roasted seeds	R & G	Instant	Total
1	Provisional exports (Indian coffee)	29341	8246	16581	93180	32	138	13600	161119
2	Provisional exports corresponding period last year	24002	8391	19553	87797	27	114	6857	146741
3	Provisional re-exports	0	1	0	0	0	1	51038	51041
4	Provisional re-exports corresponding period last year	5	0	0	0	0	0	46535	46540
5	Total provisional exports (1+3)	29341	8247	16581	93180	32	139	64638	212160
6	Total provisional exports corresponding period last year (2+4)	24007	8391	19553	87797	27	114	53391	193281

Disclaimer: The Board neither guarantees the accuracy of the information nor accept any liability whatsoever for any direct or consequential loss arising from the use of this report