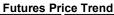
COFFEE BOARD: BENGALURU Daily Coffee Market Report Tuesday July 03, 2018

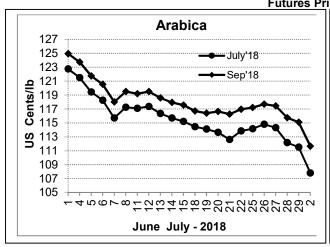
Daily Collect Market Report Tuesday July 00, 2010									
Futures Prices 02.07.2018									
ICE (New	York)- Arabica- US	cents / lb	LIFFE(London) – Robusta -US \$ / tonne and cents / lb in brackets (10 MT contract)						
Month	Price	Prev. Price	Month	Price	Prev. Price				
July – 2018	107.80	111.50	July – 2018	1738 (78.83)	1723 (78.15)				
Sep – 2018	111.65	115.10	Sep – 2018	1677 (76.07)	1690 (76.66)				
Dec- 2018	115.10	118.55	Nov – 2018	1671 (75.80)	1683 (76.34)				

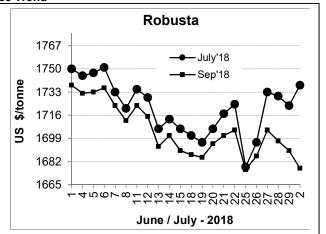
ICO Group Indicator price on 29.06.2018 and previous price in brackets

Other Mile	d Arabica	Robusta			
US Cents/lb Rs/kg		US Cents/lb	Rs/kg		
132.06 (132.79)	199.78 (200.77)	85.55 (85.76)	129.42 (129.66)		

Exchange Rate Rs/ US \$
68.62







Market Analysis

Arabica coffee futures in New York ended with losses after the market touched a fresh two-year low in the course of the season. Speculators in arabica coffee futures and options on ICE Futures US increased their net position. ICE July arabica coffee futures settled down 3.70 cent at \$1.078. July robusta coffee futures settled up \$15 at \$1,738 per tonne.

	Ar. Plant. A	Ar.Chy.AB	Rob.Pmt.AB	Rob.Chy.AB				
Differentials:	NY +12 to +15	NY -12 to -15	LIFFE +1300 to +1350	LIFFE +275 to +300				
10T4 A 41 D 1 D 11/4 00 00 00 40								

ICTA Auction Prices Rs/Kg as on 28.06.2018

Grade	MNEB	AA	PB	Α	AB	В	С	BBB
Arabica Plantation		195.86	182.00	185.46				109.50
Arabica Cherry			150.00		159.40		112.00	93.60
	RKR	Α	PB	AA	AB	В	С	BBB
Robusta Parchment			170.00				155.50	117.00
Robusta Cherry	-			142.00			126.50	117.00

 Raw Coffee Price (Karnataka) as on 02.07.2018 in Rs/50 kg (New Crop)

 Ar.Pmt
 Ar.Chy
 Rob.Pmt
 Rob.Chy

 6800 - 7000
 3850 - 4000
 7500 - 7700
 3250 - 3400

Е	Export update: From 1st January 2018 to 02nd July'2018 (in metric tonnes)								
	INDIAN COFFEE	Ar.Pmt	Ar.Chy	Rob.Pmt	Rob.Chy	Roasted seeds	R&G	Instant	Total
1	Provisional exports (Indian coffee)	30095	8834	16852	100831	44	161	15326	172143
2	Provisional exports corresponding period last year	23038	8114	16968	96251	20	125	24241	168758
3	Provisional re-exports	0	0	0	0	0	0	48005	48005
4	Provisional re-exports corresponding period last year	0	14	40	0	0	0	28468	28521
5	Total provisional exports (1+3)	30095	8834	16852	100831	44	161	63331	220149
6	Total provisional exports corresponding period last year (2+4)	23038	8127	17008	96251	20	125	52710	197279

Disclaimer: The Board neither guarantees the accuracy of the information nor accept any liability whatsoever for any direct or consequential loss arising from the use of this report