
COFFEE BOARD: BENGALURU

Daily Coffee Market Report Friday November 03, 2017

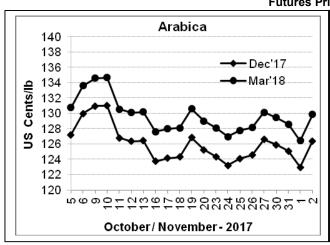
Futures Prices 02.11.2017								
ICE (Ne	w York)- Arabica- US (cents / lb	LIFFE(London) – Robusta -US \$ / tonne and cents / Ib ir brackets (10 MT contract)					
Month Price		Prev. Price	Month	Price	Prev. Price			
Dec – 2017	126.40	122.95	Nov – 2017	1916 (86.91)	1887 (85.59)			
Mar – 2018	129.85	126.45	Jan – 2018	1870 (84.82)	1838 (83.37)			
May – 2018	132.15	128.85	Mar – 2018	1850 (83.91)	1814 (82.28)			

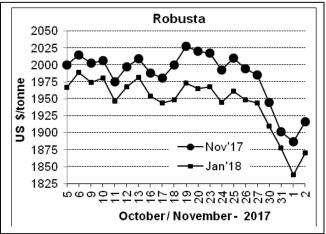
ICO Group Indicator price on 01.11.2017 and previous price in brackets

Other Mil	d Arabica	Robusta			
US Cents/lb Rs/kg		US Cents/lb	Rs/kg		
138.78 (140.99)	197.62 (200.58)	92.68 (94.62)	131.97 (134.61)		



Futures Price Trend





Market Analysis

ICE December arabica coffee futures settled up 3.45 cents, or 2.8 percent, at \$1.264 per lb. January robusta coffee futures settled up \$32, or 1.7 percent, at \$1,870 per tonne. Expectations of harvest hindering rain in Vietnam's key Central Highlands coffee belt over the weekend supported prices.

	Ar. Plant. A	Ar.Chy.AB	Rob.Pmt.AB	Rob.Chy.AB					
Differentials:	NY +15	NY -20 to -25	LIFFE +500 to +550	LIFFE +100 to +120					
ICTA Auction Prices Rs/Kg as on 26.10.2017									

Grade	MNEB	AA	PB	Α	AB	В	С	BBB	
Arabica Plantation			187.00			162.00			
Arabica Cherry		215.00	151.90		150.00		127.00	118.00	
	RKR	Α	PB	AA	AB	В	С	BBB	
Robusta Parchment								115.50	
Robusta Cherry			130.20	137.00	131.50		130.10	116.00	

Raw Coffee Price (Karnataka) as on 02.11.2017 in Rs/50 kg

Ar.Pmt		Ar.Chy	Rob.Pmt	Rob.Chy		
6900	- 7050	3650 - 3800	5900 - 6000	2900 - 3175		

Е	Export update: From 1st January 2017 to 02nd November 2017 (in metric tonnes)								
	INDIAN COFFEE	Ar.Pmt	Ar.Chy	Rob.Pmt	Rob.Chy	Roasted seeds	R&G	Instant	Total
1	Provisional exports (Indian coffee)	30217	10497	27877	167928	40	212	40528	277299
2	Provisional exports corresponding period last year	36444	10176	25742	151154	49	197	21189	244951
3	Provisional re-exports	0	14	40	0	0	0	51223	51276
4	Provisional re-exports corresponding period last year	0	0	0	0	1	157	63676	63834
5	Total provisional exports (1+3)	30217	10511	27916	167928	40	212	91751	328575
6	Total provisional exports corresponding period last year (2+4)	36444	10176	25742	151154	50	354	84865	308785

Disclaimer: The Board neither guarantees the accuracy of the information nor accept any liability whatsoever for any direct or consequential loss arising from the use of this report