


COFFEE BOARD: BENGALURU Daily Coffee Market Report Friday December 10, 2021

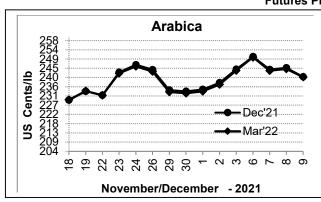
Dany Conco market Report i mady December 10, 2021									
Futures Prices 09.12.2021									
ICE (New York)- Arabica	Price	LI	LIFFE(London) – Robusta Price					
Month	US cents / Ib	Rs/Kg	Month	US \$ / tonne and cents / Ib in brackets	Rs/Kg				
Dec - 2021	240.35	400.11	Jan - 2022	2401 (108.9	1) 181.30				
Mar – 2022	240.20	399.86	Mar - 2022	2306 (104.6	0) 174.13				
May - 2022	239.65	398.95	May - 2022	2270 (102.9	7) 171.41				

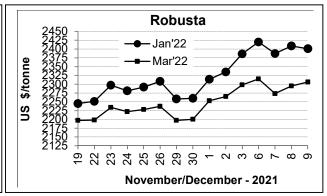
ICO Group Indicator price on 08.12.2021 and previous price in brackets

Other Mil	d Arabica	Robusta					
US Cents/lb Rs/Kg		US Cents/lb	Rs/Kg				
277.72 (276.29)	463.42 (459.94)	111.88 (110.89)	186.69 (184.60)				



Futures Price Trend





Market Analysis

ICE Coffee prices on Thursday settled moderately lower on downward pressure from a stronger dollar, which undercuts the prices of most commodities priced in dollars strength and Omicron concerns. ICE March Arabica coffee closed down 4.00 cents/lb or 1.64% at 240.20 cents/lb. Jan Robusta coffee closed down \$8 or 0.33% at \$2,401 a tonne.

Differentials.	Ar. Plant. A	Ar.Chy.AB	Rob.Pmt.AB	Rob.Chy.AB
Differentials:	NY +5 to +8	NY -60 to -70	LIFFE +100 to +150	LIFFE -25 to -50

ICTA Auction Prices Rs/Kg as on 02.12.2021

Grade	MNEB	AA	PB	Α	AB	В	С	BBB	AAA
New Season 2020-2021									
Arabica Plantation	-	353.00		344.00				180.00	
Arabica Cherry	-	289.00		285.00	243.00				
	RKR	Α	PB	AA	AB	В	С	BBB	AAA
Robusta Parchment	165.50		154.00	172.00					
Robusta Cherry			153.00	164.50			149.00	147.86	

Raw Coffee Price (Karnataka) as on 08.12.2021 in Rs/50 Kg (New Crop)

	•	<u> </u>	- 7	
Ar.Pmt	Ar.Chy	Rob.Pmt	Rob.Chy	
14500 - 15000	6400 - 6750	6100 - 6300	3600 - 3850	

	Export update: From 1st January 2021 to 09th December 2021 (in metric tonnes)								
	INDIAN COFFEE	Ar.Pmt	Ar.Chy	Rob.Pmt	Rob.Chy	Roasted seeds	R&G	Instant	Total
1	Provisional exports (Indian coffee)	37009	11701	27352	180597	83	245	27719	284706
2	Provisional exports corresponding period last year	29336	11090	27897	133348	56	243	14128	216098
3	Provisional re-exports	0	3	0	0	0	2	85927	85932
4	Provisional re-exports corresponding period last year	5	0	0	0	0	2	78632	78639
5	Total provisional exports (1+3)	37009	11703	27352	180597	83	247	113646	370637
6	Total provisional exports corresponding period last year (2+4)	29341	11090	27897	133348	56	245	92760	294736

Disclaimer: The Board neither guarantees the accuracy of the information nor accept any liability whatsoever for any direct or consequential loss arising from the use of this report