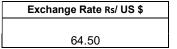
COFFEE BOARD: BENGALURU

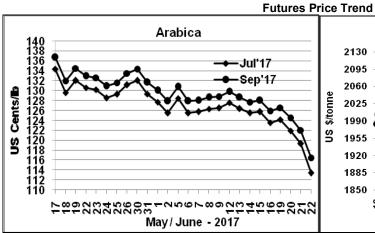
Daily Coffee Market Report Friday, June 23, 2017

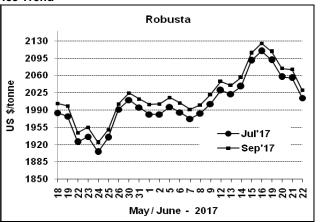
Daily Collect Market Report 1 Hady, Julie 20, 2017									
Futures Prices 22.06.2017									
ICE (New	/ York)- Arabica- US	cents / lb	LIFFE(London) – Robusta -US \$ / tonne and cents / lb in brackets (10 MT contract)						
Month	Price	Prev. Price	Month	Price	Prev. Price				
July – 2017	113.45	119.35	July – 2017	2014 (91.35)	2055 (93.21)				
Sep – 2017	116.50	122.05	Sep – 2017	2030 (92.08)	2072 (93.98)				
Dec - 2017	120.05	125.60	Nov – 2017	2015 (91.40)	2056 (93.26)				

ICO Group Indicator price on 21.06.2017 and previous price in brackets

Other Mil	d Arabica	Robusta			
US Cents/lb	Rs/kg	US Cents/lb	Rs/kg		
139.16 (141.27)	197.87 (201.19)	102.65 (102.57)	145.95 (146.08)		







Market Analysis

September arabica coffee settled down 5.55 cent, or 4.6 percent, at \$1.165 per lb, after falling 5.4 percent to \$1.155, the lowest since March 2016. Forecasts of dry weather in Brazil, the world's biggest coffee grower, for at least the coming week are expected to allow farmers to speed up their harvests. September robusta coffee settled down \$42, or 2 percent, at \$2,030 per tonne.

	Ar. Plant. A	Ar.Chy.AB	Rob.Pmt.AB	Rob.Chy.AB
Differentials:	NY +15 to +18	NY -20 to -25	LIFFE +550 to +575	LIFFE +100 to +125

ICTA Auction Prices Rs/Kg as on 15.06.2017

Grade	MNEB	AA	PB	A	AB	В	С	BBB
Arabica Plantation	222.00	217.00	184.00	208.00		180.00		
Arabica Cherry			155.00		159.00			115.00
	RKR	Α	PB	AA	AB	В	С	BBB
Robusta Parchment	157.00			162.00	154.00		140.00	112.00
Robusta Cherry								

Raw Coffee Price (Karnataka) as on 23.06.2017 in Rs/50 kg

Ar.Pmt	Ar.Chy	Rob.Pmt	Rob.Chy
7100 - 7350	3750 - 4000	6000 - 6150	3000 - 3275

Е	Export update: From 1st January 2017 to 22st June 2017 (in metric tonnes)								
	INDIAN COFFEE	Ar.Pmt	Ar.Chy	Rob.Pmt	Rob.Chy	Roasted seeds	R&G	Instant	Total
1	Provisional exports (Indian coffee)	22597	8184	16580	93875	21	138	24875	166270
2	Provisional exports corresponding period last year	28265	7817	15453	95391	18	86	11499	158530
3	Provisional re-exports	0	14	40	0	0	0	28025	28078
4	Provisional re-exports corresponding period last year	0	0	0	0	0	48	38840	38888
5	Total provisional exports (1+3)	22597	8198	16619	93875	21	138	52899	194347
6	Total provisional exports corresponding period last year (2+4)	28265	7817	15453	95391	18	134	50338	197417

Disclaimer: The Board neither guarantees the accuracy of the information nor accept any liability whatsoever for any direct or consequential loss arising from the use of this report