
COFFEE BOARD: BENGALURU

Daily Coffee Market Report Saturday July 10, 2021

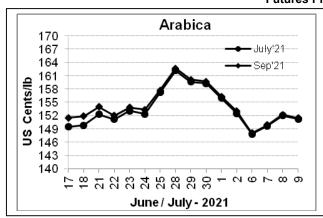
Futures Prices 09.07.2021									
ICE (New York)- Arabica Price LIFFE(London) - Robusta Price									
Month US cents / lb Rs/Kg			Month	US \$ / tonne in br	Rs/ K g				
July – 2021	151.30	248.43	July – 2021	1727	(78.34)	128.63			
Sep – 2021	151.50	248.76	Sep – 2021	1744	(79.11)	129.89			
Dec – 2021	154.35	253.44	Nov – 2021	1722	(78.11)	128.25			

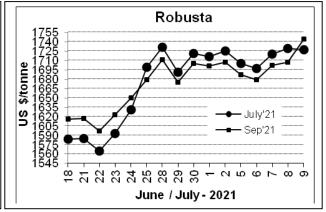
ICO Group Indicator price on 08.07.2021 and previous price in brackets

Other Mil	d Arabica	Robusta			
US Cents/lb	Rs/ K g	US Cents/lb	Rs/ Kg		
189.43 (187.12)	311.04 (307.79)	89.17 (88.80)	146.42 (146.06)		



Futures Price Trend





Market Analysis

ICE Coffee prices on Friday settled mixed with robusta at a contract high on tighter global supplies. ICE Sep Arabica coffee closed down 0.75 cents/lb or 0.49% at 151.50 cents/lb. Sep Robusta coffee closed up at \$37 or 2.17% at \$1,744 a tonne.

D:##4:I	Ar. Plant. A	Ar.Chy.AB	Rob.Pmt.AB	Rob.Chy.AB	
Differentials:	NY +25 to +30	NY -25 to -30	LIFFE +350 to +400	LIFFE +175 to +200	

ICTA Auction Prices Rs/Kg as on 08.07.2021

Grade	MNEB	AA	PB	Α	AB	В	С	BBB
New Season 2020-2021								
Arabica Plantation		320.00	305.00	302.00		280.00		152.10
Arabica Cherry								
	RKR	Α	PB	AA	AB	В	С	BBB
Robusta Parchment								130.00
Robusta Cherry				145.00			134.00	

Raw Coffee Price (Karnataka) as on 08.07.2021 in Rs/50 Kg (New Crop)

Ar.Pmt	Ar.Chy	Rob.Pmt	Rob.Chy	
10800 - 11000	4250 - 4600	5400 - 5700	3200 - 3300	

	Export update: From 1st January 2021 to 09th July 2021 (in metric tonnes)								
	INDIAN COFFEE	Ar.Pmt	Ar.Chy	Rob.Pmt	Rob.Chy	Roasted seeds	R&G	Instant	Total
1	Provisional exports (Indian coffee)	28474	8024	15558	88895	31	134	13197	154313
2	Provisional exports corresponding period last year	23062	8131	18600	82958	27	103	6563	139444
3	Provisional re-exports	0	1	0	0	0	1	49095	49097
4	Provisional re-exports corresponding period last year	5	0	0	0	0	0	44693	44698
5	Total provisional exports (1+3)	28474	8026	15558	88895	31	135	62292	203411
6	Total provisional exports corresponding period last year (2+4)	23067	8131	18600	82958	27	103	51256	184142

Disclaimer: The Board neither guarantees the accuracy of the information nor accept any liability whatsoever for any direct or consequential loss arising from the use of this report