


COFFEE BOARD: BENGALURU

Daily Coffee Market Report Tuesday December 14, 2021

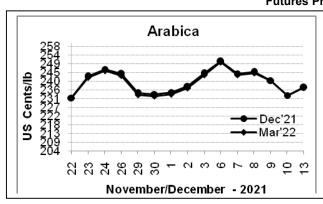
Buily Concommunicative port 1 accuracy Becomber 1 ii, 2021										
	Futures Prices 13.12.2021									
ICE (New York)- Arabica	Price	LI	LIFFE(London) – Robusta Price						
Month	US cents / lb	Rs/Kg	Month	US \$ / tonne and cents / lb in brackets	Rs/Kg					
Dec - 2021	236.70	396.18	Jan - 2022	2375 (107.73)	180.31					
Mar – 2022	236.70	396.18	Mar - 2022	2287 (103.74)	173.63					
May - 2022	236.50	395.84	May - 2022	2249 (102.01)	170.74					

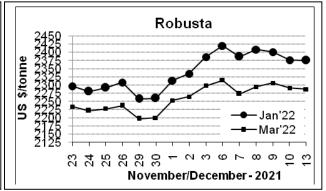
ICO Group Indicator price on 10.12.2021 and previous price in brackets

Other Mil	d Arabica	Robusta				
US Cents/lb	Rs/Kg	US Cents/lb	Rs/Kg			
266.26 (273.71)	445.65 (456.07)	111.62 (112.54)	186.82 (187.52)			



Futures Price Trend





Market Analysis

ICE Coffee prices on Monday settled mixed. ICE March Arabica coffee closed up 4.10 cents/lb or 1.76% at 236.70 cents/lb. Jan Robusta coffee closed down \$1 or 0.04% at \$2,287 a tonne.

Differentials	Ar. Plant. A	Ar.Chy.AB	Rob.Pmt.AB	Rob.Chy.AB	
Differentials:	NY +5 to +8	NY -60 to -70	LIFFE +100 to +150	LIFFE -25 to -50	

ICTA Auction Prices Rs/Kg as on 09.12.2021

· · · · · · · · · · · · · · · · · · ·									
Grade	MNEB	AA	PB	Α	AB	В	С	BBB	AAA
New Season 2020-2021									
Arabica Plantation			360.00	36400		345.00	305.30	190.00	
Arabica Cherry					272.00				
·									
	RKR	Α	PB	AA	AB	В	С	BBB	AAA
Robusta Parchment									
Robusta Cherry		158.00	153.50	166.90	155.00		151.00	144.00	

Raw Coffee Price (Karnataka) as on 13.12.2021 in Rs/50 Kg (New Crop)

Ar.Pmt		Ar.Chy	Rob.Pmt	Rob.Chy		
	14550 - 15050	6300 - 6750	6100 - 6300	3600 - 3850		

	Export update: From 1st January 2021 to 13th December 2021 (in metric tonnes)								
	INDIAN COFFEE	Ar.Pmt	Ar.Chy	Rob.Pmt	Rob.Chy	Roasted seeds	R&G	Instant	Total
1	Provisional exports (Indian coffee)	37113	11839	27780	182320	83	249	27831	287216
2	Provisional exports corresponding period last year	29510	11269	28053	133627	56	243	14386	217144
3	Provisional re-exports	0	3	0	0	0	2	86748	86753
4	Provisional re-exports corresponding period last year	5	0	0	0	0	2	78823	78829
5	Total provisional exports (1+3)	37113	11842	27780	182320	83	251	114580	373970
6	Total provisional exports corresponding period last year (2+4)	29515	11269	28053	133627	56	245	93209	295974

Disclaimer: The Board neither guarantees the accuracy of the information nor accept any liability whatsoever for any direct or consequential loss arising from the use of this report