
COFFEE BOARD: BENGALURU

Daily Coffee Market Report Tuesday August 31, 2021

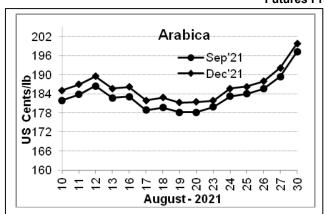
Daily Collect Market Report Tuesday August 01, 2021									
Futures Prices 30.08.2021									
	FFE(London) – Robusta Price	ICE (New York)- Arabica Price LIFFE(Lond							
Rs/ Kg	US \$ / tonne and cents / lb in brackets	Month	Rs/Kg	Month US cents / Ib					
		Sep – 2021	318.78	197.40	Sep – 2021				
	HOLIDAY	Nov – 2021	322.82	199.90	Dec – 2021				
		Jan – 2022	326.85	202.40	Mar – 2022				

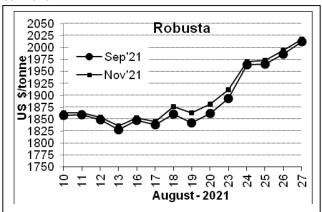
ICO Group Indicator price on 26.08.2021 and previous price in brackets

Other Mile	d Arabica	Rob	usta
US Cents/lb	Rs/ K g	US Cents/lb	Rs/ K g
220.37 (218.59)	357.09 (357.38)	99.98 (99.63)	162.01 (162.89)



Futures Price Trend





Market Analysis

ICE Arabica coffee prices on Monday extended last week's rally and soared to a 1-month high on signs of parched coffee crops in Brazil. ICE Dec Arabica coffee closed up 7.70 cents/lb or 4.01% at 199.90 cents/lb. Robusta coffee did not trade Monday with markets in the UK closed for a bank holiday.

Diffe we will also	Ar. Plant. A	Ar.Chy.AB	Rob.Pmt.AB	Rob.Chy.AB
Differentials:	NY +25 to +30	NY -25 to -30	LIFFE +250 to +300	LIFFE +50 to +75

ICTA Auction Prices Rs/Kg as on 26.08.2021

Grade	MNEB	AA	PB	Α	AB	В	С	BBB
New Season 2020-2021								
Arabica Plantation							214.00	150.00
Arabica Cherry			210.00	210.00 265.00 212.00		163.00	148.80	
	·							
	RKR	Α	PB	AA	AB	В	С	BBB
Robusta Parchment	160.00		160.00	162.00	158.00			132.66
Robusta Cherry		142.00	137.00	150.00	138.00		136.00	132.00

Raw Coffee Price (Karnataka) as on 30.08.2021 in Rs/50 Kg (New Crop)

Ar.Pmt	Ar.Chy	Rob.Pmt	Rob.Chy	
13000 - 13250	5600 - 5750	5900 - 6000	3400 - 3500	

	Export update: From 1st January 2021 to 30th August 2021 (in metric tonnes)								
	INDIAN COFFEE	Ar.Pmt	Ar.Chy	Rob.Pmt	Rob.Chy	Roasted seeds	R & G	Instant	Total
1	Provisional exports (Indian coffee)	32080	8796	19875	115691	35	164	16029	192669
2	Provisional exports corresponding period last year	26293	9128	22411	102246	28	159	9003	169266
3	Provisional re-exports	0	1	0	0	0	1	62694	62697
4	Provisional re-exports corresponding period last year	5	0	0	0	0	1	56093	56098
5	Total provisional exports (1+3)	32080	8798	19875	115691	35	165	78723	255366
6	Total provisional exports corresponding period last year (2+4)	26298	9128	22411	102246	28	160	65095	225365

Disclaimer: The Board neither guarantees the accuracy of the information nor accept any liability whatsoever for any direct or consequential loss arising from the use of this report