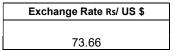
## **COFFEE BOARD: BENGALURU**

Daily Coffee Market Report, Tuesday, March 10, 2020

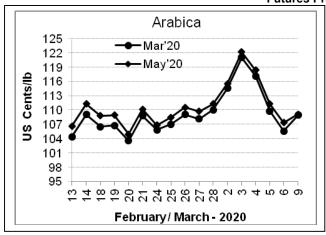
				,				
Futures Prices 09.03.2020								
ICE	(New York)- Arabica	Price	LIFFE(London) - Robusta Price					
Month	US cents / Ib	Rs/kg	Month		nd cents / lb in MT contract)	Rs/kg		
Mar – 2020	108.95	176.93	Mar – 2020	1222	(55.43)	90.01		
May – 2020	109.20	177.33	May – 2020	1247	(56.56)	91.85		
July – 2020	111.15	180.50	July – 2020	1262	(57.24)	92.96		

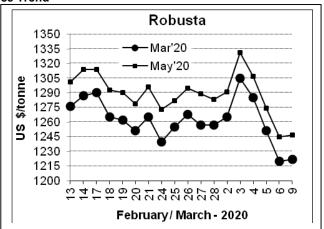
ICO Group Indicator price on 06.03.2020 and previous price in brackets

Other Mil	d Arabica	Robusta			
US Cents/lb Rs/kg		US Cents/lb	Rs/kg		
140.52 (143.67)	228.19 (233.31)	67.85 (68.09)	110.18 (110.57)		









## **Market Analysis**

ICE coffee prices on Monday recovered from early losses and closed higher. Arabica coffee on Monday rebounded from a 3-week low and robusta coffee recovered from a record futures low on crop concerns in Brazil from excessive rain. ICE May arabica coffee settled up 1.80 cents or 1.68% at \$1.092 per lb. May robusta coffee futures settled up \$2 or 0.16% at \$1,247 per tonne.

Differentials:	Ar. Plant. A	Ar.Chy.AB	Rob.Pmt.AB	Rob.Chy.AB	
Differentials.	NY +58 to +60	NY -15 to -17	LIFFE +1100 to +1200	LIFFE +500 to +550	

ICTA Auction Prices Rs/Kg as on 05.03.2020

Grade	MNEB	AA	PB	A	AB	В	С	BBB
New Season 2019-2020								
Arabica Plantation		306.20	224.66	297.50		230.70	222.50	132.50
Arabica Cherry					165.00			
	RKR	Α	PB	AA	AB	В	С	BBB
Robusta Parchment								
Robusta Cherry			128.50					

 Raw Coffee Price (Karnataka) as on 07.03.2020 in Rs/50 kg (New Crop)

 Ar.Pmt
 Ar.Chy
 Rob.Pmt
 Rob.Chy

 9800 - 10000
 3900 - 4000
 6600 - 6900
 3100 - 3200

				h 2020 (in		Roasted			
	INDIAN COFFEE	Ar.Pmt	Ar.Chy	Rob.Pmt	Rob.Chy	seeds	R&G	Instant	Total
1	Provisional exports (Indian coffee)	8781	3666	4270	30887	16	45	2525	50191
2	Provisional exports corresponding period last year	10968	2687	6565	37885	14	25	3931	62075
3	Provisional re-exports	5	0	0	0	0	0	20580	20585
4	Provisional re-exports corresponding period last year	0	0	0	0	0	0	15072	15072
5	Total provisional exports (1+3)	8786	3666	4270	30887	16	45	23105	70776
6	Total provisional exports corresponding period last year (2+4)	10968	2687	6565	37885	14	25	19002	77147

Disclaimer: The Board neither guarantees the accuracy of the information nor accept any liability whatsoever for any direct or consequential loss arising from the use of this report