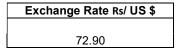
COFFEE BOARD: BENGALURU

Daily Coffee Market Report Tuesday February 09, 2021

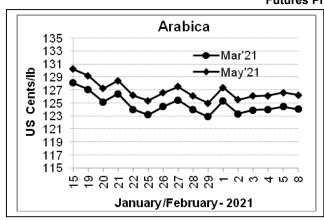
Dany Conco market Report Faceady February Co, 2021								
Futures Prices 08.02.2021								
ICE (New York)- Arabica	Price	LIFFE(London) - Robusta Price					
Month US cents / Ib		Rs/Kg	Month	US \$ / tonne and cents / lb in brackets		Rs/Kg		
Mar - 2021	124.10	199.45	Mar – 2021	1335	(60.55)	97.32		
May - 2021	126.25	202.90	May – 2021	1356	(61.51)	98.85		
July - 2021	128.15	205.96	July – 2021	1371	(62.19)	99.95		

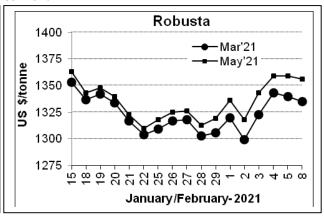
ICO Group Indicator price on 05.02.2021 and previous price in brackets

Other Mil	d Arabica	Robusta			
US Cents/lb Rs/Kg		US Cents/lb	Rs/ K g		
163.67 (163.31)	263.05 (262.47)	72.30 (72.50)	116.20 (116.52)		



Futures Price Trend





Market Analysis

ICE coffee prices on Monday closed moderately lower on signs of ample rain in Brazil, which is supportive for coffee yields. ICE March Arabica coffee closed down 0.40 cents/lb or 0.32% at 124.10 cents/lb. March Robusta coffee closed down at \$5 or 0.37% at \$1,335 a tonne.

Diffe we satisfied	Ar. Plant. A	Ar.Chy.AB	Rob.Pmt.AB	Rob.Chy.AB
Differentials:	NY +50 to +52	NY -20 to -25	LIFFE +700 to +750	LIFFE +375 to +400

ICTA Auction Prices Rs/Kg as on 04.02.2021

the state of the s								
Grade	MNEB	AA	PB	Α	AB	В	С	BBB
New Season 2020-2021								
Arabica Plantation	291.60	283.00	243.00	272.50		233.00	195.50	
Arabica Cherry					154.00			
	RKR	Α	PB	AA	AB	В	С	BBB
Robusta Parchment								
Robusta Cherry								

Raw Coffee Price (Karnataka) as on 06.02.2021 in Rs/50 Kg (New Crop)

Ar.Pmt	Ar.Chy	Rob.Pmt	Rob.Chy		
10050 - 10300	3900 - 4100	5100 - 5500	2750 - 3200		

	Export update: From 1st January 2021 to 08th February 2021 (in metric tonnes)								
	INDIAN COFFEE	Ar.Pmt	Ar.Chy	Rob.Pmt	Rob.Chy	Roasted seeds	R&G	Instant	Total
1	Provisional exports (Indian coffee)	4938	1718	1017	9006	3	26	5768	22477
2	Provisional exports corresponding period last year	3539	1558	777	10365	6	11	1477	17732
3	Provisional re-exports	0	0	0	0	0	0	6463	6463
4	Provisional re-exports corresponding period last year	5	0	0	0	0	0	10556	10561
5	Total provisional exports (1+3)	4938	1718	1017	9006	3	26	12231	28940
6	Total provisional exports corresponding period last year (2+4)	3544	1558	777	10365	6	11	12032	28293

Disclaimer: The Board neither guarantees the accuracy of the information nor accept any liability whatsoever for any direct or consequential loss arising from the use of this report