COFFEE BOARD: BENGALURU

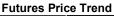
Daily Coffee Market Report Tuesday, June 20, 2017

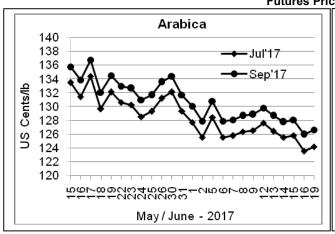
Futures Prices 19.06.2017									
ICE (New	/ York)- Arabica- US	cents / lb	LIFFE(London) – Robusta -US \$ / tonne and cents / lb i brackets (10 MT contract)						
Month Price		Prev. Price	Month	Price	Prev. Price				
July – 2017	124.20	123.55	July – 2017	2091 (94.85)	2109 (95.66)				
Sep – 2017	126.60	125.95	Sep – 2017	2108 (95.62)	2125 (96.39)				
Dec - 2017	130.05	129.35	Nov – 2017	2087 (94.66)	2097 (95.12)				

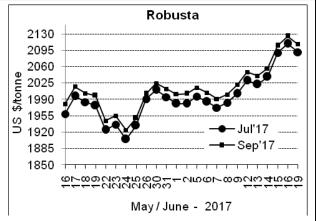
ICO Group Indicator price on 16.06.2017 and previous price in brackets

Other Mile	d Arabica	Robusta				
US Cents/lb Rs/kg		US Cents/lb	Rs/kg			
143.04 (144.98)	203.02 (206.45)	104.60 (103.86)	148.46 (148.06)			

Exchange Rate Rs/ US \$					
64.38					







Market Analysis

ICE arabica coffee premium over the more bitter robusta hovered around a 3-1/2-year low. ICE September arabica coffee futures settled up 0.65 cent, or 0.5 percent, at \$1.266 per lb. September robusta coffee futures settled down \$17, or 0.8 percent, at \$2,108 per tonne, in a modest setback after the market's advance last week to a two-month high of \$2,149.

	Ar. Plant. A	Ar.Chy.AB	Rob.Pmt.AB	Rob.Chy.AB	
Differentials:	NY +15 to +18	NY -20 to -25	LIFFE +550 to +575	LIFFE +100 to +125	

ICTA Auction Prices Rs/Kg as on 15.06.2017

Grade	MNEB	AA	PB	Α	AB	В	С	BBB
Arabica Plantation	222.00	217.00	184.00	208.00		180.00		
Arabica Cherry			155.00		159.00			115.00
	RKR	Α	PB	AA	AB	В	С	BBB
Robusta Parchment	157.00			162.00	154.00		140.00	112.00
Robusta Cherry								

Raw Coffee Price (Karnataka) as on 19.06.2017 in Rs/50 kg

Ar.Pmt	Ar.Chy	Rob.Pmt	Rob.Chy		
7500 - 7750	4000 - 4150	6150 - 6300	3050 - 3300		

Е	Export update: From 1st January 2017 to 19th June 2017 (in metric tonnes)									
	INDIAN COFFEE	Ar.Pmt	Ar.Chy	Rob.Pmt	Rob.Chy	Roasted seeds	R&G	Instant	Total	
1	Provisional exports (Indian coffee)	22288	8184	16204	91359	21	135	23498	161688	
2	Provisional exports corresponding period last year	27847	7784	14870	92296	18	85	11143	154042	
3	Provisional re-exports	0	14	40	0	0	0	27516	27569	
4	Provisional re-exports corresponding period last year	0	0	0	0	0	48	37151	37199	
5	Total provisional exports (1+3)	22288	8198	16243	91359	21	135	51014	189257	
6	Total provisional exports corresponding period last year (2+4)	27847	7784	14870	92296	18	132	48294	191240	

Disclaimer: The Board neither guarantees the accuracy of the information nor accept any liability whatsoever for any direct or consequential loss arising from the use of this report