
COFFEE BOARD: BENGALURU

Daily Coffee Market Report Monday March 01, 2021

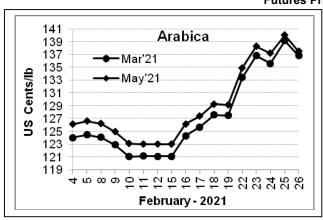
Futures Prices 26.02.2021								
ICE (New York)- Arabica Price LIFFE(London) – Robusta Price								
Month US cents / Ib		Rs/Kg	Month	US \$ / tonne and cents / lb in brackets		Rs/ Kg		
Mar - 2021	136.85	220.36	Mar – 2021	1458	66.13	106.49		
May - 2021	137.50	221.41	May - 2021	1473	66.81	107.59		
July - 2021	139.30	224.31	July – 2021	1490	67.59	108.83		

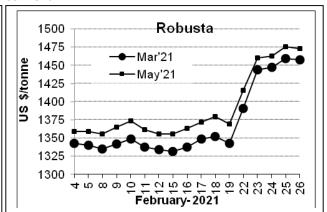
ICO Group Indicator price on 25.02.2021 and previous price in brackets

Other Mil	d Arabica	Robusta			
US Cents/lb	Rs/ K g	US Cents/lb	Rs/ Kg		
178.73 (176.24)	287.80 (281.19)	77.75 (77.15)	125.20(123.09)		



Futures Price Trend





Market Analysis

ICE Coffee prices on Friday posted moderate losses as weakness in the Brazilian real sparked long liquidation pressures in coffee futures. ICE May Arabica coffee closed down 2.55 cents/lb or 1.82% at 136.85 cents/lb. May Robusta coffee closed down at \$3 or 0.20% at \$1,458 a tonne.

Differentials.	Ar. Plant. A	Ar.Chy.AB	Rob.Pmt.AB	Rob.Chy.AB
Differentials:	NY +37 to +40	NY -20 to -25	LIFFE +650 to +700	LIFFE +325 to +350

ICTA Auction Prices Rs/Kg as on 25.02.2021

Grade	MNEB	AA	PB	Α	AB	В	С	BBB
New Season 2020-202								
Arabica Plantation			238.00			231.00	199.50	140.00
Arabica Cherry								
	RKR	Α	PB	AA	AB	В	С	BBB
Robusta Parchment								
Robusta Cherry								

Raw Coffee Price (Karnataka) as on 26.02.2021 in Rs/50 Kg (New Crop)

Ar.Pmt	Ar.Chy	Rob.Pmt	Rob.Chy	
10000 - 10300	3900 - 4100	5500 - 5700	2800 - 3200	

	Export update: From 1st January 2021 to 26th February 2021 (in metric tonnes)								
	INDIAN COFFEE	Ar.Pmt	Ar.Chy	Rob.Pmt	Rob.Chy	Roasted seeds	R&G	Instant	Total
1	Provisional exports (Indian coffee)	8792	2746	2364	19371	12	46	8332	41664
2	Provisional exports corresponding period last year	6340	2589	2006	19480	14	30	2001	32459
3	Provisional re-exports	0	1	0	0	0	0	10773	10775
4	Provisional re-exports corresponding period last year	5	0	0	0	0	0	17001	17006
5	Total provisional exports (1+3)	8792	2748	2364	19372	12	46	19105	52439
6	Total provisional exports corresponding period last year (2+4)	6345	2589	2006	19480	14	30	19002	49466

Disclaimer: The Board neither guarantees the accuracy of the information nor accept any liability whatsoever for any direct or consequential loss arising from the use of this report