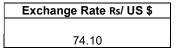
## **COFFEE BOARD: BENGALURU**

Daily Coffee Market Report Tuesday August 24, 2021

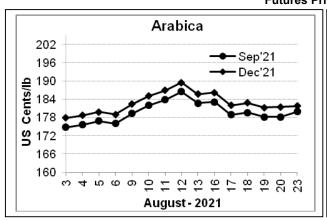
Futures Prices 23.08.2021								
ICE (	New York)- Arabica	Price	LIFFE(London) – Robusta Price					
Month	US cents / Ib	Rs/ <b>K</b> g	Month US \$ / tonne and cents / lb in brackets		Rs/ <b>K</b> g			
Sep – 2021	179.95	293.97	Sep – 2021	1893	(85.87)	140.27		
Dec - 2021	181.85	297.07	Nov – 2021	1912	(86.73)	141.68		
Mar – 2022	184.60	301.57	Jan – 2022	1901	(86.23)	140.86		

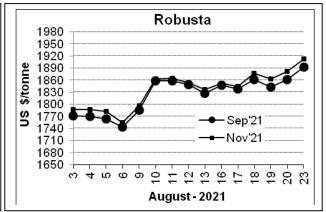
ICO Group Indicator price on 20.08.2021 and previous price in brackets

Other Mil	d Arabica	Robusta			
US Cents/lb	Rs/ <b>K</b> g	US Cents/lb	Rs/ <b>K</b> g		
210.36 (210.41)	344.72 (345.22)	95.38 (93.91)	156.30 (154.08)		



## **Futures Price Trend**





## **Market Analysis**

ICE Coffee prices on Monday settled higher, with robusta climbing to a 3-week high. Robusta coffee rallied Monday on concern about supplies from Vietnam. ICE Sep Arabica coffee closed up 0.35 cents/lb or 0.19% at 179.95 cents/lb. Sep Robusta coffee closed up \$31 or 1.59 % at \$1,893 a tonne.

Differentials:	Ar. Plant. A	Ar.Chy.AB	Rob.Pmt.AB	Rob.Chy.AB	
	NY +30 to +35	NY -30 to -35	LIFFE +250 to +300	LIFFE +100 to +125	

ICTA Auction Prices Rs/Kg as on 18.08.2021

Grade	MNEB	AA	PB	Α	AB	В	С	BBB
New Season 2020-202	1							
Arabica Plantation				326.00				
Arabica Cherry				261.06	236.00		177.50	153.06
	RKR	Α	PB	AA	AB	В	С	BBB
Robusta Parchment				157.00				128.50
Robusta Cherry		140.50	136.46	150.00	136.76		135.50	132.20

Raw Coffee Price (Karnataka) as on 16.08.2021 in Rs/50 Kg (New Crop)

Ar.Pmt	Ar.Chy	Rob.Pmt	Rob.Chy					
12400 - 12600	5600 - 5750	5650 - 5850	3325 - 3400					

	Export update: From 1st January 2021 to 23rd August 2021 (in metric tonnes)								
	INDIAN COFFEE	Ar.Pmt	Ar.Chy	Rob.Pmt	Rob.Chy	Roasted seeds	R&G	Instant	Total
1	Provisional exports (Indian coffee)	31356	8625	19197	110812	35	160	15862	186046
2	Provisional exports corresponding period last year	25604	9002	21995	99869	27	151	8865	165514
3	Provisional re-exports	0	1	0	0	0	1	60738	60741
4	Provisional re-exports corresponding period last year	5	0	0	0	0	0	53866	53872
5	Total provisional exports (1+3)	31356	8626	19197	110812	35	161	76600	246787
6	Total provisional exports corresponding period last year (2+4)	25609	9002	21995	99869	27	151	62731	219385

Disclaimer: The Board neither guarantees the accuracy of the information nor accept any liability whatsoever for any direct or consequential loss arising from the use of this report