

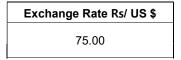
COFFEE BOARD: BENGALURU

Daily Coffee Market Report Monday January 31, 2022

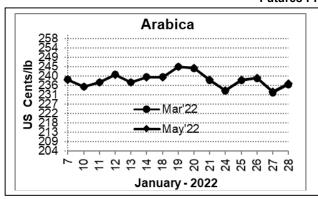
	Daily Collect Market Report Monday Sandary C1, 2022								
Futures Prices 28.01.2022									
ICE (New York)- Arabica	Price	LI	LIFFE(London) – Robusta Price					
Month US cents / Ib		Rs/Kg	Month	US \$ / tonne and cents / Ib in brackets	Rs/Kg				
Mar – 2022	235.90	390.05	Mar - 2022	2193 (99.47)	164.48				
May - 2022	236.45	390.96	May - 2022	2184 (99.06)	163.80				
July – 2022	235.60	389.56	July - 2022	2173 (98.57)	162.98				

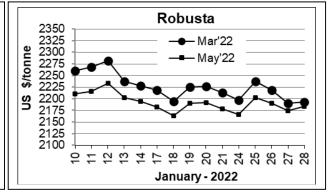
ICO Group Indicator price on 27.01.2022 and previous price in brackets

Other Mil	d Arabica	Robusta				
US Cents/lb	Rs/Kg	US Cents/lb	Rs/Kg			
268.94 (275.63)	444.68 (456.11)	106.04 (105.92)	175.33 175.28)			









Market Analysis

ICE Coffee prices Friday recovered from early losses and closed moderately higher on warning of tighter inventories. ICE March Arabica coffee closed up 3.85 cents/lb or 1.66% at 235.90 cents/lb. Mar Robusta coffee closed up \$2 or 0.09% at \$2,193 a tonne.

Differentials.	Ar. Plant. A	Ar.Chy.AB	Rob.Pmt.AB	Rob.Chy.AB
Differentials:	NY +8 to +10	NY -50 to -55	LIFFE +150 to +200	LIFFE -50 to -75

ICTA Auction Prices Rs/Kg as on 27.01.2022

u									
Grade	MNEB	AA	PB	Α	AB	В	С	BBB	AAA
New Season 2021-2022									
Arabica Plantation	412.00	413.00	388.00	402.00		391.00	377.50	202.00	
Arabica Cherry				316.00	300.00			198.00	
	RKR	Α	PB	AA	AB	В	С	BBB	AAA
Robusta Parchment									
Robusta Cherry									

Raw Coffee Price (Karnataka) as on 28.01.2022 in Rs/50 Kg (New Crop)

Ar.Pmt	Ar.Chy	Rob.Pmt	Rob.Chy		
15750 - 15950	7000 - 7150	7000 - 7100	3800 - 3950		

	Export update: From 1st January 2021 to 31st December 2021 (in metric tonnes)								
	INDIAN COFFEE	Ar.Pmt	Ar.Chy	Rob.Pmt	Rob.Chy	Roasted seeds	R&G	Instant	Total
1	Provisional exports (Indian coffee)	37929	12524	29375	194558	91	276	29901	304655
2	Provisional exports corresponding period last year	30476	11798	28572	135883	62	253	16878	223921
3	Provisional re-exports	0	3	0	0	0	3	93185	93191
4	Provisional re-exports corresponding period last year	5	0	0	0	0	2	82459	82467
5	Total provisional exports (1+3)	37929	12526	29375	194558	91	279	123087	397846
6	Total provisional exports corresponding period last year (2+4)	30481	11798	28572	135883	62	255	99337	306388

Disclaimer: The Board neither guarantees the accuracy of the information nor accept any liability whatsoever for any direct or consequential loss arising from the use of this report