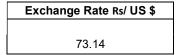
## **COFFEE BOARD: BENGALURU**

Daily Coffee Market Report Friday January 08, 2021

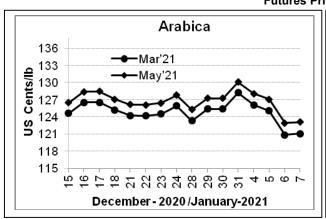
Futures Prices 07.01.2021								
ICE (	New York)- Arabica		LIFFE(London) – Robusta Price					
Month US cents / Ib Rs/Kg			Month	US \$ / tonne in br	Rs/Kg			
Mar - 2021	121.10	195.27	Jan – 2021	1328	(60.24)	97.13		
May - 2021	123.10	198.49	Mar – 2021	1336	(60.60)	97.72		
July - 2021	124.95	201.48	May - 2021	1347	(61.10)	98.52		

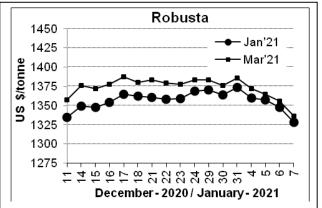
ICO Group Indicator price on 06.01.2021 and previous price in brackets

Other Mil	d Arabica	Robusta			
US Cents/Ib Rs/Kg		US Cents/lb	Rs/Kg		
156.48 (160.45)	252.32 (258.61)	71.80 (72.04)	115.77 (116.11)		



## **Futures Price Trend**





## **Market Analysis**

ICE Arabica coffee moved higher on Thursday after Colombia, the world's second-largest arabica producer reported that Colombia's 2020 coffee production fell -6% y/y to 13.9 mln bags. ICE March Arabica coffee closed up 0.20 cents/lb or 0.17% at 121.10 cents/lb. Robusta coffee tumbled to a 4-week low Thursday as slack demand is boosting supplies. March Robusta coffee closed down at \$20 or 1.47% at \$1,336 a tonne.

Differentials:	Ar. Plant. A	Ar.Chy.AB	Rob.Pmt.AB	Rob.Chy.AB	
	NY +50 to +52	NY -20 to -25	LIFFE +700 to +750	LIFFE +375 to +400	

ICTA Auction Prices Rs/Kg as on 17.12.2020

Grade	MNEB	AA	PB	Α	AB	В	С	BBB
New Season 2019-2020								
Arabica Plantation							190.00	
Arabica Cherry						138.96	135.00	
	RKR	Α	PB	AA	AB	В	С	BBB
Robusta Parchment					130.00			114.00
Robusta Cherry			130.00	137.00				

Raw Coffee Price (Karnataka) as on 06.01.2021 in Rs/50 Kg (New Crop)

Ar.Pmt	Ar.Chy	Rob.Pmt	Rob.Chy	
10150 - 10400	3900 - 4100	5600 - 6000	3050 - 3500	

	Export update: From 1st January 2020 to 31st December 2020 (in metric tonnes)								
	INDIAN COFFEE	Ar.Pmt	Ar.Chy	Rob.Pmt	Rob.Chy	Roasted seeds	R&G	Instant	Total
1	Provisional exports (Indian coffee)	30476	11892	28712	136162	62	259	17688	225251
2	Provisional exports corresponding period last year	36302	10952	33485	152271	78	195	27056	260340
3	Provisional re-exports	5	0	0	0	0	2	83128	83135
4	Provisional re-exports corresponding period last year	7	0	0	0	0	1	88089	88097
5	Total provisional exports (1+3)	30481	11789	28712	136162	62	261	100816	308385
6	Total provisional exports corresponding period last year (2+4)	36309	10952	33485	152271	78	196	115146	348437

Disclaimer: The Board neither guarantees the accuracy of the information nor accept any liability whatsoever for any direct or consequential loss arising from the use of this report