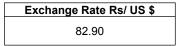
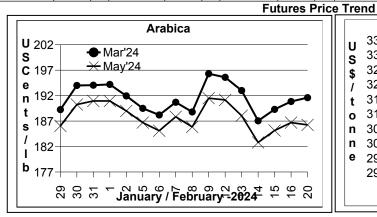
COFFEE BOARD: BENGALURU Daily Coffee Market Report Wednesday February 21, 2024

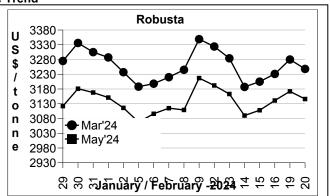
Futures Prices 20.02.2024									
ICE (New York)- Arabica	Price	LI	LIFFE(London) – Robusta Price					
Month	US cents / lb	Rs/Kg	Month	US \$ / tonne and cents / Ib in brackets		Rs/Kg			
Mar – 2024	191.60	350.17	Mar – 2024	3248	(147.33)	269.26			
May - 2024	186.25	340.40	May - 2024	3146	(142.70)	260.80			
July - 2024	185.05	338.20	July – 2024	3082	(139.80)	255.50			

ICO Group Indicator price on 19.02.2024 and previous price in brackets

Other Mile	d Arabica	Robusta				
US Cents/lb	Rs/Kg	US Cents/lb	Rs/Kg			
209.88 (210.13)	383.58 (384.50)	155.84 (154.43)	284.82 (282.58)			







Market Analysis

ICE Coffee prices on Tuesday settled mixed. Arabica coffee recovered from early losses Tuesday and posted modest gains on strength in the Brazilian real. ICE March arabica coffee on Tuesday closed up 0.75 or 0.39% at 191.60 cents/lb and ICE March Robusta coffee closed down \$32 or 0.98% at \$3248/ton.

Differentials:	Ar. P	lant. A Ar.Chy.AB		F	Rob.Pmt.AB		Rob.Chy.AB		
Dillerentials.	NY +1	NY +10 to +12		NY -20 to - 25		LIFFE +700 to + 750		LIFFE +350 to +400	
ICTA Auction Prices Rs/Kg as on 15.02.2024									
Grade (2023-24)	MNEB	AA	PB	Α	AB	В	С	BBB	AAA
Arabica Plantation		410.00	365.56	393.56		365.00	345.00	281.00	
Arabica Cherry		322.00	292.10	317.00	302.00			265.00	327.00
Grade (2022-23)	MNEB	AA	PB	Α	AB	В	С	BBB	AAA
Arabica Plantation							290.00	263.00	
Arabica Cherry									
	RKR	Α	РВ	AA	AB	В	С	BBB	AAA
Robusta Parchment									
Robusta Cherry		310.00	305.00	315.50					

 Raw Coffee Price (Karnataka) as on 20.02.2024 in Rs/50 Kg (New Crop)

 Ar.Pmt
 Ar.Chy
 Rob.Pmt
 Rob.Chy

 14050 - 14200
 7850 - 8000
 12900 - 13200
 7300 - 7600

	Export update: From 1st January 2024 to 20th February 2024 (in metric tonnes)								
	INDIAN COFFEE	Ar.Pmt	Ar.Chy	Rob.Pmt	Rob.Chy	Roasted seeds	R&G	Instant	Total
1	Provisional exports (Indian coffee)	4890	1342	2221	24494	10	47	10029	43034
2	Provisional exports corresponding period last year	6663	1073	1947	23920	9	73	6322	40007
3	Provisional re-exports	0	0	0	0	0	0	11248	11248
4	Provisional re-exports corresponding period last year	0	0	0	0	0	0	11781	11781
5	Total provisional exports (1+3)	4890	1342	2221	24494	10	47	21277	54282
6	Total provisional exports corresponding period last year (2+4)	6663	1073	1947	23920	9	73	18103	51788

Disclaimer: The Board neither guarantees the accuracy of the information nor accept any liability whatsoever for any direct or consequential loss arising from the use of this report.