COFFEE BOARD: BENGALURU

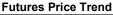
Daily Coffee Market Report Friday February 02, 2018

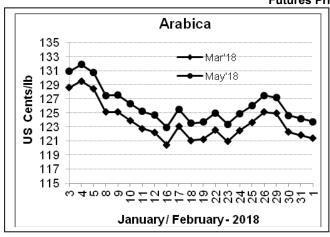
Futures Prices 01.02.2018								
ICE (New York)- Arabica- US cents / Ib			LIFFE(London) – Robusta -US \$ / tonne and cents / lb in brackets (10 MT contract)					
Month	Price	Prev. Price	Month	Price	Prev. Price			
Mar – 2018	121.40	121.85	Mar – 2018	1769 (80.24)	1762 (79.92)			
May – 2018	123.75	124.20	May – 2018	1752 (79.47)	1747 (79.24)			
July – 2018	126.15	126.55	Julv – 2018	1786 (81.01)	1783 (80.88)			

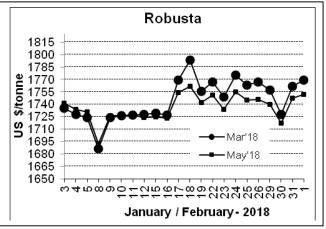
ICO Group Indicator price on 31.01.2018 and previous price in brackets

Other Mil	Robusta				
US Cents/lb Rs/kg		US C	ents/lb	Rs/kg	
137.49 (137.88)	192.81 (193.60)	89.31	(87.93)	125.24 (123.46)	

Exchange Rate Rs/ US \$					
63.61					







Market Analysis

Downward pressure for Arabica came from the unchanged good outlook for the coming crop in Brazil. ICE March Arabica coffee futures settled down 0.45 cents at 121.40 cents/lb. Robusta prices rise on demand-side boost. Market sources said the weak results from the prior session attracted roaster buying, but selling interest was low at this price level. March robusta coffee futures settled up \$7 at \$1,769 a tonne.

	Ar. Plant. A	Ar.Chy.AB	Rob.Pmt.AB	Rob.Chy.AB				
Differentials:	NY +15 to +18	NY -20 to -25	LIFFE +550 to +600	LIFFE +100 to +140				
ICTA Auction Prices Rs/Kg as on 24.01.2018								

Grade MNEB PB В С **BBB** AA Α AB Arabica Plantation 161.00 193.20 Arabica Cherry 144.66 110.00 RKR PB BBB AA AΒ В С Α Robusta Parchment Robusta Cherry 121.00

Export update: From 1 st January 2018 to 01 st February 2018 (in metric tonnes)									
	INDIAN COFFEE	Ar.Pmt	Ar.Chy	Rob.Pmt	Rob.Chy	Roasted seeds	R & G	Instant	Total
1	Provisional exports (Indian coffee)	3421	1477	927	12066	5	18	3566	21480
2	Provisional exports corresponding period last year	1979	1335	1409	9843	4	28	2227	16825
3	Provisional re-exports	0	0	0	0	0	0	5866	5866
4	Provisional re-exports corresponding period last year	0	0	0	0	0	0	6327	6327
5	Total provisional exports (1+3)	3421	1477	927	12066	5	18	9432	27346
6	Total provisional exports corresponding period last year (2+4)	1979	1335	1409	9843	4	28	8554	23152

Disclaimer: The Board neither guarantees the accuracy of the information nor accept any liability whatsoever for any direct or consequential loss arising from the use of this report