COFFEE BOARD: BENGALURU


Daily Coffee Market Report Wednesday, March 09, 2016

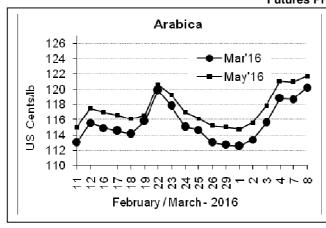
Futures Prices 08.03.2016									
ICE (New York)- Arabica- US cents / Ib LIFFE(London) - Robusta -US \$ / tonne and cents / Ib in brackets (10 MT contract)									
Month Price		Prev. Price	Month	Price	Prev. Price				
Mar – 2016	120.20	118.65	Mar - 2016	1383 (62.73)	1364 (61.87)				
May – 2016	121.70	120.90	May - 2016	1408 (63.87)	1394 (63.23)				
July – 2016	123.60	122.70	July – 2016	1437 (65.18)	1425 (64.64)				

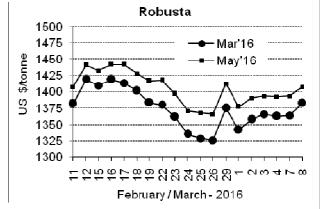
ICO Group Indicator price on 07.03.2016 and previous price in brackets

Other Mil	d Arabica	Robusta				
US Cents/lb Rs/kg		US Cents/lb	Rs/kg			
151.90 (152.18)	225.51 (225.69)	72.92 (72.72)	108.26 (107.85)			

E	Exchange Rate Rs/ US \$	
	67.34	







Market Analysis

ICE May arabica coffee futures settled up 0.80 cent at \$1.217 per lb. LIFFE May robusta coffee futures settled up \$14 at \$1,408 per tonne.

	Ar. Plant. A	Ar.Chy.AB	Rob.Pmt.AB	Rob.Chy.AB
Differentials:	NY +35 to +40	NY -22 to -25	LIFFE +600 to +650	LIFFE +200 to +220

ICTA Auction Prices Rs/Kg as on 03.03.2016 (2014-15 season crop)

(=- · · · · · · · · · · · · · · · · · · ·									
Grade	MNEB	AA	PB	Α	AB	В	С	BBB	
Arabica Plantation			165.00	203.00			129.00	122.10	
Arabica Cherry			120.00						
	RKR	Α	PB	AA	AB	В	С	BBB	
Robusta Parchment									
Robusta Cherry				115.00					

ICTA Auction Prices Rs/Kg as on 03.03.2016 (2015-16 season crop)

Grade	MNEB	AA	PB	Α	AB	В	С	BBB
Arabica Plantation	264.56		185.00					111.00
Arabica Cherry								
	RKR	Α	PB	AA	AB	В	С	BBB
Robusta Parchment			145.00	153.00	151.00			
Robusta Cherry								

Raw Coffee Price (Karnataka) as on 08.03.2016 in Rs/50 kg

Ar.Pmt	Ar.Chy	Rob.Pmt	Rob.Chy		
8300 - 8310	3250 - 3400	5875 - 5910	2575 - 2800		

Е	Export update: From 1 st January 2016 to 08 th March 2016 (in metric tonnes)								
	INDIAN COFFEE	Ar.Pmt	Ar.Chy	Rob.Pmt	Rob.Chy	Roasted seeds	R & G	Instant	Total
1	Provisional exports (Indian coffee)	11487	2575	3765	28958	10	43	4123	50961
2	Provisional exports corresponding period last year	8543	3182	4822	20393	6	42	3367	40357
3	Provisional re-exports	0	0	0	0	0	5	14709	14714
4	Provisional re-exports corresponding period last year	0	0	0	0	7	17	12730	12754
5	Total provisional exports (1+3)	11487	2575	3765	28958	10	48	18832	65675
6	Total provisional exports corresponding period last year (2+4)	8543	3182	4822	20393	13	59	16098	53111

Disclaimer: The Board neither guarantees the accuracy of the information nor accept any liability whatsoever for any direct or consequential loss arising from the use of this report