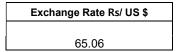
## COFFEE BOARD: BENGALURU

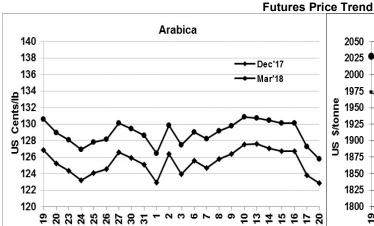
Daily Coffee Market Report Tuesday November 21, 2017

Daily Collect Market Report Factorial Revenues 21, 2011									
Futures Prices 20.11.2017									
ICE (Nev	w York)- Arabica- US (	cents / lb	LIFFE(London) – Robusta -US \$ / tonne and cents / lb in brackets (10 MT contract)						
Month Price		Prev. Price	Month	Price	Prev. Price				
Dec – 2017	122.90	123.80	Nov – 2017	1835 (83.23)	1863 (84.50)				
Mar – 2018	125.75	127.25	Jan – 2018	1810 (82.10)	1824 (82.74)				
May – 2018	128.00	129.55	Mar – 2018	1791 (81.24)	1801 (81.69)				

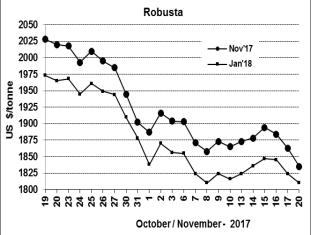
ICO Group Indicator price on 17.11.2017 and previous price in brackets

Other Mil	d Arabica	Robusta			
US Cents/lb Rs/kg		US C	ents/lb	Rs/kg	
138.89 (141.61)	199.20 (202.45)	92.20	(93.15)	132.24 (133.17)	





October/ November - 2017



## **Market Analysis**

ICE December arabica coffee futures settled down 0.9 cents at \$1.229 per lb. January robusta coffee futures settled down \$14 at \$1,810 per tonne.

Ar. Plant. A		Ar.Chy.AB	Rob.Pmt.AB	Rob.Chy.AB	
Differentials:	NY +15	NY -20 to -25	LIFFE +500 to +550	LIFFE +100 to +120	

ICTA Auction Prices Rs/Kg as on 16.11.2017

Grade	MNEB	AA	PB	Α	AB	В	С	BBB
Arabica Plantation							142.00	
Arabica Cherry		206.00			145.00			
	RKR	Α	PB	AA	AB	В	С	BBB
Robusta Parchment		-						
Robusta Cherry			123.00	134.00	123.00		120.50	112.00

Raw Coffee Price (Karnataka) as on 20.11.2017 in Rs/50 kg

Ar.Pmt	Ar.Chy	Rob.Pmt	Rob.Chy		
6900 - 7050	3675 - 3900	5650 - 5850	2900 - 3100		

Ε	Export update: From 1st January 2017 to 20th November 2017 (in metric tonnes)								
	INDIAN COFFEE	Ar.Pmt	Ar.Chy	Rob.Pmt	Rob.Chy	Roasted seeds	R & G	Instant	Total
1	Provisional exports (Indian coffee)	31063	11302	28800	176386	52	246	41307	289158
2	Provisional exports corresponding period last year	37134	11051	26704	157399	50	214	22129	254680
3	Provisional re-exports	0	14	40	0	0	0	54488	54541
4	Provisional re-exports corresponding period last year	0	0	0	0	1	157	67279	67437
5	Total provisional exports (1+3)	31063	11316	28840	176386	52	246	95796	343699
6	Total provisional exports corresponding period last year (2+4)	37134	11051	26704	157399	50	371	89408	322117

Disclaimer: The Board neither guarantees the accuracy of the information nor accept any liability whatsoever for any direct or consequential loss arising from the use of this report