


## COFFEE BOARD: BENGALURU

Daily Coffee Market Report Tuesday September 14, 2021

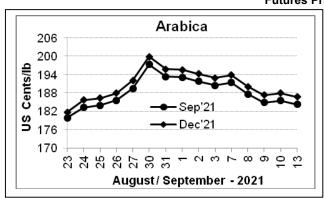
Bany Conce market report ruesday Ceptember 14, 2021										
Futures Prices 13.09.2021										
ICE (	New York)- Arabica F	Price	LIFFE(London) – Robusta Price							
Month	US cents / lb Rs/Kg		Month	US \$ / tonne and cents / Ib in brackets	Rs/Kg					
Sep – 2021	184.35	299.13	Sep – 2021	2066 (93.71)	152.06					
Dec – 2021	186.80	303.10	Nov – 2021	2057 (93.30)	151.40					
Mar – 2022	189.55	307.56	Jan – 2022	2042 (92.62)	150.29					

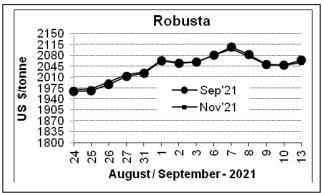
ICO Group Indicator price on 10.09.2021 and previous price in brackets

Other Mil	d Arabica	Robusta			
US Cents/lb	Rs/ <b>K</b> g	US Cents/lb	Rs/ <b>K</b> g		
222.95 (221.07)	361.41 (358.37)	103.22 (101.83)	167.33 (165.07)		



## **Futures Price Trend**





## **Market Analysis**

ICE Coffee prices on Monday settled mixed. Coffee prices remain on the defensive, with arabica just above last Thursday's 2-½ week low. ICE Dec Arabica coffee closed down 1.25 cents/lb or 0.66% at 186.80 cents/lb. Nov Robusta coffee closed up \$9 or 0.44% at \$2,057 a tonne.

Differentials:	Ar. Plant. A	Ar.Chy.AB	Rob.Pmt.AB	Rob.Chy.AB			
	NY +25 to +30	NY -30 to -35	LIFFE +250 to +300	LIFFE +50 to +75			

ICTA Auction Prices Rs/Kg as on 08.09.2021

<u> </u>									
Grade	MNEB	AA	PB	Α	AB	В	С	BBB	
New Season 2020-202									
Arabica Plantation			363.00						
Arabica Cherry		284.00	216.00	284.00	240.00			151.50	
	RKR	Α	PB	AA	AB	В	С	BBB	
Robusta Parchment			150.00				147.00	135.00	
Robusta Cherry								133.30	

Raw Coffee Price (Karnataka) as on 13.09.2021 in Rs/50 Kg (New Crop)

Ar.Pmt	Ar.Chy	Rob.Pmt	Rob.Chy		
13250 - 13350	5600 - 5750	6000 - 6100	3450 - 3550		

	Export update: From 1st January 2021 to 13th September 2021 (in metric tonnes)									
	INDIAN COFFEE	Ar.Pmt	Ar.Chy	Rob.Pmt	Rob.Chy	Roasted seeds	R&G	Instant	Total	
1	Provisional exports (Indian coffee)	33255	8977	21510	124560	44	181	17308	205835	
2	Provisional exports corresponding period last year	27113	9249	23376	105642	29	179	9631	175218	
3	Provisional re-exports	0	1	0	0	0	1	64598	64601	
4	Provisional re-exports corresponding period last year	5	0	0	0	0	1	58452	58458	
5	Total provisional exports (1+3)	33255	8978	21510	124560	44	182	81906	270436	
6	Total provisional exports corresponding period last year (2+4)	27118	9249	23376	105642	29	180	68083	233676	

Disclaimer: The Board neither guarantees the accuracy of the information nor accept any liability whatsoever for any direct or consequential loss arising from the use of this report