
COFFEE BOARD: BENGALURU Daily Coffee Market Report Thursday, February 23, 2017

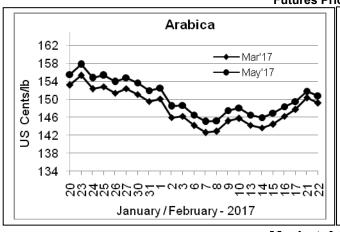
Futures Prices 22.02.2017									
ICE (Ne	w York)- Arabica- US	cents / Ib	LIFFE(London) – Robusta -US \$ / tonne and cents / lb ir brackets (10 MT contract)						
Month Price Prev.		Prev. Price	Month	Price	Prev. Price				
Mar – 2017	149.20	150.35	Mar – 2017	2130 (96.62)	2158 (97.89)				
May – 2017	150.90	151.85	May – 2017	2161 (98.02)	2189 (99.29)				
July – 2017	153.20	154.10	July – 2017	2176 (98.70)	2202 (99.88)				

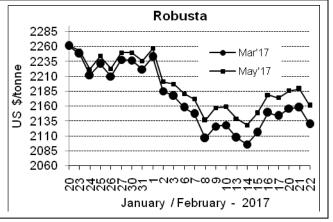
ICO Group Indicator price on 21.02.2017 and previous price in brackets

Other Mil	d Arabica	Robusta			
US Cents/lb	Rs/kg	US Cents/lb	Rs/kg		
170.39 (168.20)	251.53 (248.37)	107.39 (107.46)	158.53 (158.68)		









Market Analysis

ICE Arabica coffee turned lower, hugging the 200-day moving average after tapping a three-week high of \$1.533 per lb. ICE May arabica coffee futures settled down 0.95 cent, or 0.6 percent, at \$1.509 per lb. Robusta coffee futures fell on Wednesday as Brazil backtracked on plans to allow imports for the first time. Robusta coffee slipped, with the May contract ending down \$28, or 1.3 percent, at \$2,161 per tonne, after falling \$46 in the first two minutes of trade.

	Ar. Pl	ant. A	. A Ar.Chy.AB Rob.Pmt.AB			Rob.Chy.AB			
Differentials:	NY +12	2 to +15	NY -25	-25 to -28 LIFFE +525 to +550 LIFFE +65 to				+65 to +85	
ICTA Auction Prices Rs/Kg as on 16.02.2017									
Grade	MNFB	ΔΔ	PB	Δ	AB	В	С	BBB	

10 11 11 10 10 11 11 10 10 11 11 11 11 1								
Grade	MNEB	AA	PB	Α	AB	В	С	BBB
Arabica Plantation		250.00	225.00	232.50		209.00	180.00	138.80
Arabica Cherry							137.60	125.00
	RKR	Α	PB	AA	AB	В	С	BBB
Robusta Parchment								
Robusta Cherry			146.00			145.50	137.50	125.00

Raw Coffee Price (Karnataka) as on 21.02.2017 in Rs/50 kg

Ar.Pmt	Ar.Chy	Rob.Pmt	Rob.Chy	
9175 - 9350	4400 - 4600	6900 - 7050	3550 - 3775	

Е	xport update: From 1st January	2017 to 2	21st Febru	uary 2017	(in metric t	tonnes)			
	INDIAN COFFEE	Ar.Pmt	Ar.Chy	Rob.Pmt	Rob.Chy	Roasted seeds	R&G	Instant	Total
1	Provisional exports (Indian coffee)	5475	2756	2427	18966	6	53	4099	33782
2	Provisional exports corresponding period last year	8348	1827	1755	17937	6	35	2623	32530
3	Provisional re-exports	0	14	0	0	0	0	12206	12219
4	Provisional re-exports corresponding period last year	0	0	0	0	0	5	10901	10906
5	Total provisional exports (1+3)	5475	2770	2427	18966	6	53	16305	46001
6	Total provisional exports corresponding period last year (2+4)	8348	1827	1755	17937	6	40	13524	43436

Disclaimer: The Board neither guarantees the accuracy of the information nor accept any liability whatsoever for any direct or consequential loss arising from the use of this report