COFFEE BOARD: BENGALURU

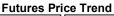
Daily Coffee Market Report Friday May 04, 2018

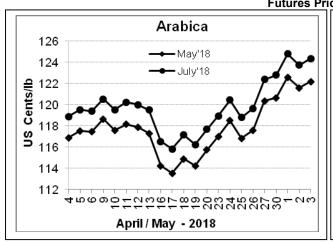
Daily Collect Market Report Finday May City 2010									
Futures Prices 03.05.2018									
ICE (Nev	w York)- Arabica- US (cents / lb	LIFFE(London) – Robusta -US \$ / tonne and cents / lb in brackets (10 MT contract)						
Month Price		Prev. Price	Month	Price	Prev. Price				
May – 2018	122.20	121.60	May – 2018	1831 (83.05)	1807 (81.96)				
July – 2018	124.35	123.75	July – 2018	1831 (83.05)	1807 (81.96)				
Sep – 2018	126.70	126.05	Sep – 2018	1813 (82.24)	1789 (81.15)				

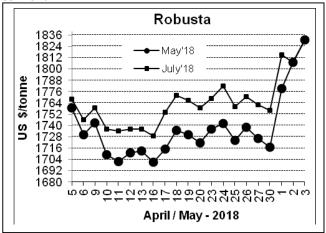
ICO Group Indicator price on 02.05.2018 and previous price in brackets

Other Mil	d Arabica		Rob	usta
US Cents/lb Rs/kg		US C	ents/lb	Rs/kg
138.51 (139.39)	203.40 (204.85)	90.51	(91.30)	132.91 (134.17)

Exchange Rate Rs/ US \$					
66.61					







Market Analysis

ICE July arabica coffee futures settled up 0.60 cents at \$1.2435 per lb. July robusta coffee futures settled up \$24 at \$1,831 per tonne.

	Ar. Plant. A	Ar.Chy.AB	Rob.Pmt.AB	Rob.Chy.AB
Differentials:	NY +12 to +15	NY -15 to -17	LIFFE +800 to +900	LIFFE +125 to +150
		*		

ICTA Auction Prices Rs/Kg as on 26.04.2018

Grade	MNEB	AA	PB	Α	AB	В	С	BBB
Arabica Plantation	200.00	198.00	170.00	190.00				112.00
Arabica Cherry								
	RKR	Α	PB	AA	AB	В	С	BBB
Robusta Parchment	177.00		157.00	178.00	174.50		144.00	110.00
Robusta Cherry			122.00		126.00			111.00

Raw Coffee Price (Karnataka) as on 03.05.2018 in Rs/50 kg (New Crop)

Ar.Pmt	Ar.Chy	Rob.Pmt	Rob.Chy
6800 - 7000	3625 - 3825	6400 - 6800	2900 - 3150

Е	Export update: From 1st January 2018 to 03rd May'2018 (in metric tonnes)									
	INDIAN COFFEE	Ar.Pmt	Ar.Chy	Rob.Pmt	Rob.Chy	Roasted seeds	R&G	Instant	Total	
1	Provisional exports (Indian coffee)	21514	6537	10529	69380	37	116	11101	119214	
2	Provisional exports corresponding period last year	15301	6513	9923	61786	15	97	13653	107288	
3	Provisional re-exports	0	0	0	0	0	0	32221	32221	
4	Provisional re-exports corresponding period last year	0	14	40	0	0	0	22193	22246	
5	Total provisional exports (1+3)	21514	6537	10529	69380	37	116	43322	151435	
6	Total provisional exports corresponding period last year (2+4)	15301	6527	9962	61786	15	97	35847	129534	

Disclaimer: The Board neither guarantees the accuracy of the information nor accept any liability whatsoever for any direct or consequential loss arising from the use of this report