
COFFEE BOARD: BENGALURU

Daily Coffee Market Report Thursday August 12, 2021

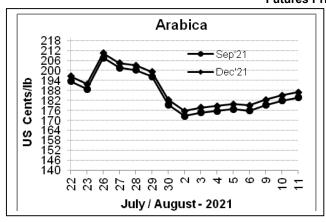
zany conce manocrepore manoualy radjace :=, =c=:									
Futures Prices 11.08.2021									
ICE (New York)- Arabica	Price	LIFFE(London) – Robusta Price						
Month	Month US cents / Ib		Month	US \$ / tonne and cents / lb in brackets		Rs/ K g			
Sep – 2021	183.85	300.46	Sep – 2021	1859	(84.32)	137.81			
Dec – 2021	187.00	305.61	Nov – 2021	1864	(84.55)	138.18			
Mar – 2022	189.80	310.19	Jan – 2022	1859	(84.32)	137.81			

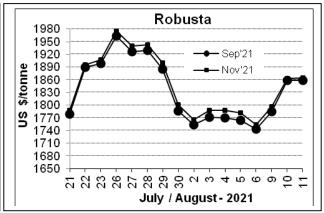
ICO Group Indicator price on 10.08.2021 and previous price in brackets

Other Mil	d Arabica	Robusta			
US Cents/lb Rs/Kg		US Cents/lb	Rs/ K g		
217.46 (214.93)	356.83 (352.87)	93.67 (90.93)	153.70 (149.29)		



Futures Price Trend





Market Analysis

ICE Coffee prices on Wednesday posted 1-½ week highs and settled higher after ICO cuts its global 2020/21 coffee surplus estimate. ICE Sep Arabica coffee closed up 1.85 cents/lb or 1.02% at 183.85 cents/lb. Sep Robusta coffee closed up \$1 or 0.05 % at \$1,859 a tonne.

Differentiale	Ar. Plant. A	Ar.Chy.AB	Rob.Pmt.AB	Rob.Chy.AB	
Differentials:	NY +30 to +35	NY -30 to -35	LIFFE +250 to +300	LIFFE +100 to +125	

ICTA Auction Prices Rs/Kg as on 05.08.2021

Grade	MNEB	AA	PB	Α	AB	В	С	BBB
New Season 2020-2021								
Arabica Plantation						327.70		
Arabica Cherry								
	RKR	Α	PB	AA	AB	В	С	BBB
Robusta Parchment								129.50
Robusta Cherry		139.00						

Raw Coffee Price (Karnataka) as on 09.08.2021 in Rs/50 Kg (New Crop)

Ar.Pmt	Ar.Chy	Rob.Pmt	Rob.Chy	
12750 - 13000	5600 - 5750	5800 - 5850	3350 - 3400	

	Export update: From 1st January 2021 to 11th August 2021 (in metric tonnes)								
	INDIAN COFFEE	Ar.Pmt	Ar.Chy	Rob.Pmt	Rob.Chy	Roasted seeds	R&G	Instant	Total
1	Provisional exports (Indian coffee)	30877	8470	18430	103646	34	149	14682	176289
2	Provisional exports corresponding period last year	25164	8792	21276	95323	27	134	7668	158384
3	Provisional re-exports	0	1	0	0	0	1	56511	56514
4	Provisional re-exports corresponding period last year	5	0	0	0	0	0	51514	51519
5	Total provisional exports (1+3)	30877	8472	18430	103646	34	150	71194	232803
6	Total provisional exports corresponding period last year (2+4)	25169	8792	21276	95323	27	134	59182	209903

Disclaimer: The Board neither guarantees the accuracy of the information nor accept any liability whatsoever for any direct or consequential loss arising from the use of this report