## **COFFEE BOARD: BENGALURU**

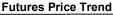
Daily Coffee Market Report Thursday, June 22, 2017

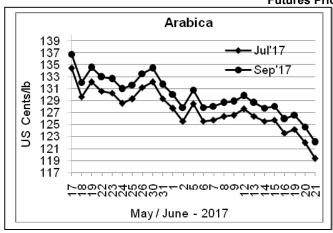
Futures Prices 21.06.2017									
ICE (New	y York)- Arabica- US	cents / lb	LIFFE(London) – Robusta -US \$ / tonne and cents / lb in brackets (10 MT contract)						
Month Price Pre		Prev. Price	Month	Price	Prev. Price				
July – 2017	119.35	121.95	July – 2017	2055 (93.21)	2057 (93.30)				
Sep – 2017	122.05	124.60	Sep – 2017	2072 (93.98)	2074 (94.08)				
Dec - 2017	125.60	128.10	Nov – 2017	2056 (93.26)	2056 (93.26)				

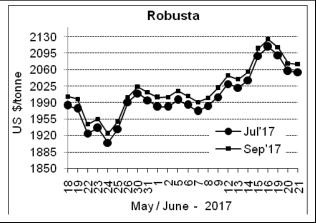
ICO Group Indicator price on 20.06.2017 and previous price in brackets

Other Mil	d Arabica	Robusta			
US Cents/lb Rs/kg		US Cents/lb	Rs/kg		
141.27 (143.31) 201.19 (203.69)		102.57 (103.92)	146.08 (147.70)		

Exchange Rate Rs/ US \$						
64.60						
U <del>T</del> .00						







## **Market Analysis**

ICE September arabica coffee futures settled down 2.55 cents, or 2.1 percent, at \$1.2205 per lb, after reaching \$1.2185, its lowest since May 2016. September robusta coffee futures settled down \$2, or 0.1 percent, at \$2,072 per tonne.

	Ar. Plant. A	Ar.Chy.AB	Rob.Pmt.AB	Rob.Chy.AB	
Differentials:	NY +15 to +18	NY -20 to -25	LIFFE +550 to +575	LIFFE +100 to +125	

ICTA Auction Prices Rs/Kg as on 15.06.2017

Grade	MNEB	AA	PB	Α	AB	В	С	BBB
Arabica Plantation	222.00	217.00	184.00	208.00		180.00		
Arabica Cherry			155.00		159.00			115.00
	RKR	Α	PB	AA	AB	В	С	BBB
Robusta Parchment	157.00			162.00	154.00		140.00	112.00
Robusta Cherry								

Raw Coffee Price (Karnataka) as on 21.06.2017 in Rs/50 kg

Ar.Pmt	Ar.Chy	Rob.Pmt	Rob.Chy
7500 - 7600	3975 - 4100	6150 - 6200	3150 - 3325

Е	<b>Export update:</b> From 1st January 2017 to 21st June 2017 (in metric tonnes)								
	INDIAN COFFEE	Ar.Pmt	Ar.Chy	Rob.Pmt	Rob.Chy	Roasted seeds	R&G	Instant	Total
1	Provisional exports (Indian coffee)	22653	8217	16465	93197	21	137	24481	165170
2	Provisional exports corresponding period last year	28221	7817	15229	94811	18	86	11492	157674
3	Provisional re-exports	0	14	40	0	0	0	27863	27916
4	Provisional re-exports corresponding period last year	0	0	0	0	0	48	38505	38552
5	Total provisional exports (1+3)	22653	8231	16504	93197	21	137	52344	193086
6	Total provisional exports corresponding period last year (2+4)	28221	7817	15229	94811	18	134	49997	196226

Disclaimer: The Board neither guarantees the accuracy of the information nor accept any liability whatsoever for any direct or consequential loss arising from the use of this report