
COFFEE BOARD: BENGALURU

Daily Coffee Market Report Thursday June 24, 2021

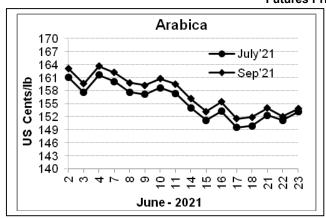
Futures Prices 23.06.2021									
ICE (New York)- Arabica	LIFFE(London) – Robusta Price							
Month US cents / Ib		Rs/Kg	Month	US \$ / tonne and cents / lb in brackets		Rs/Kg			
July – 2021	153.15	250.59	July – 2021	1593	(72.26)	118.23			
Sep – 2021	153.90	251.82	Sep – 2021	1623	(73.62)	120.46			
Dec – 2021	156.75	256.49	Nov – 2021	1644	(74.57)	122.02			

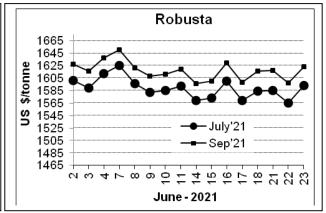
ICO Group Indicator price on 22.06.2021 and previous price in brackets

Other Mil	d Arabica	Robusta			
US Cents/lb Rs/Kg		US Cents/lb	Rs/ K g		
186.35 (187.35)	304.92 (307.09)	83.58 (83.89)	136.76 (137.51)		



Futures Price Trend





Market Analysis

ICE Coffee prices on Wednesday settled moderately higher as they consolidated recent losses. Arabica coffee has support from strength in the Brazilian real (^USDBRL), which rallied to a fresh 1-year high against the dollar on Wednesday. ICE Sep Arabica coffee closed up 1.80 cents/lb or 1.18% at 153.90 cents/lb. Sep Robusta coffee closed up at \$26 or 1.63% at \$1,623 a tonne.

Differentials:	Ar. Plant. A	Ar.Chy.AB	Rob.Pmt.AB	Rob.Chy.AB	
	NY +17 to +20	NY -40 to -45	LIFFE +450 to +500	LIFFE +200 to +225	

ICTA Auction Prices Rs/Kg as on 22.04.2021

ICTA Auction Frices ks/kg as on 22.04.2021									
Grade	MNEB	AA	PB	Α	AB	В	С	BBB	
lew Season 2020-2021									
Arabica Plantation		293.00		261.00		233.00	213.00	136.56	
Arabica Cherry									
	RKR	Α	PB	AA	AB	В	С	BBB	
Robusta Parchment									
Robusta Cherry									

Raw Coffee Price (Karnataka) as on 01.06.2021 in Rs/50 Kg (New Crop)

Ar.Pmt	Ar.Chy	Rob.Pmt	Rob.Chy		
10800 - 10900	4600 - 4700	5200 - 5250	3200 - 3250		

	Export update: From 1st January 2021 to 23rd June 2021 (in metric tonnes)								
	INDIAN COFFEE	Ar.Pmt	Ar.Chy	Rob.Pmt	Rob.Chy	Roasted seeds	R&G	Instant	Total
1	Provisional exports (Indian coffee)	26288	7473	13228	78730	25	106	12597	138447
2	Provisional exports corresponding period last year	21127	7645	16429	73810	27	83	5850	124971
3	Provisional re-exports	0	1	0	0	0	1	45945	45947
4	Provisional re-exports corresponding period last year	5	0	0	0	0	0	40864	40869
5	Total provisional exports (1+3)	26288	7474	13228	78730	25	108	58542	184395
6	Total provisional exports corresponding period last year (2+4)	21132	7645	16429	73810	27	83	46714	165841

Disclaimer: The Board neither guarantees the accuracy of the information nor accept any liability whatsoever for any direct or consequential loss arising from the use of this report