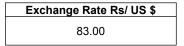
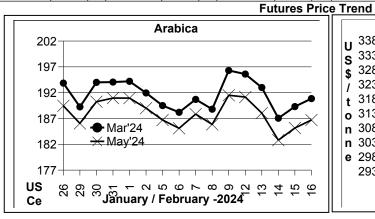
COFFEE BOARD: BENGALURU Daily Coffee Market Report Tuesday February 20, 2024

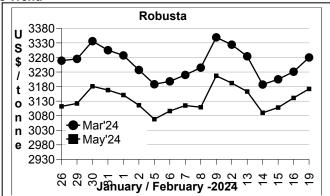
Futures Prices 19.02.2024									
ICE (New York)- Arabica	LIFFE(London) – Robusta Price							
Month	US cents / lb	Rs/Kg	Month	US \$ / tonne and cents / Ib in brackets		Rs/Kg			
Mar – 2024			Mar – 2024	3280	(148.78)	272.24			
May – 2024	HOLIDAY	HOLIDAY	May - 2024	3172	(143.88)	263.28			
July – 2024			July - 2024	3101	(140.66)	257.38			

ICO Group Indicator price on 16.02.2024 and previous price in brackets

Other Mile	d Arabica	Robusta			
US Cents/lb Rs/Kg		US Cents/lb	Rs/Kg		
210.13 (208.90)	384.50 (382.44)	154.43 (153.38)	282.58 (280.80)		







Market Analysis

ICE Market closed on 19th February 2024 on account of Presidents Day. ICE March robusta coffee closed up \$49 at \$ 3280/ton.

Differentials:	Ar. P	Plant. A	A	Ar.Chy.AB Rob.Pmt.AB			Rob.Chy.AB			
Differentials:	NY +10 to +12		NY	NY -20 to - 25		LIFFE +700 to + 750		LIFFE +350 to +400		
ICTA Auction Prices Rs/Kg as on 15.02.2024										
Grade (2023-24)	MNEB	AA	PB	Α	AB	В	С	BBB	AAA	
Arabica Plantation		410.00	365.56	393.56		365.00	345.00	281.00		
Arabica Cherry		322.00	292.10	317.00	302.00			265.00	327.00	
Grade (2022-23)	MNEB	AA	PB	Α	AB	В	С	BBB	AAA	
Arabica Plantation							290.00	263.00		
Arabica Cherry										
	RKR	Α	PB	AA	AB	В	С	BBB	AAA	
Robusta Parchment										
Robusta Cherry		310.00	305.00	315.50						

Raw Coffee Price (Karnataka) as on 19.02.2024 in Rs/50 Kg (New Crop)

Ar.Pmt		Ar.Chy	Rob.Pmt	Rob.Chy
I	14100 - 14300	7850 - 8000	12900 - 13200	7400 - 7600

	Export update: From 1st January 2024 to 19th February 2024 (in metric tonnes)								
	INDIAN COFFEE	Ar.Pmt	Ar.Chy	Rob.Pmt	Rob.Chy	Roasted seeds	R&G	Instant	Total
1	Provisional exports (Indian coffee)	4512	1329	2080	23981	10	47	9874	41833
2	Provisional exports corresponding period last year	6460	1002	1866	23311	9	70	6050	38768
3	Provisional re-exports	0	0	0	0	0	0	11206	11206
4	Provisional re-exports corresponding period last year	0	0	0	0	0	0	11481	11481
5	Total provisional exports (1+3)	4512	1329	2080	23981	10	47	21080	53038
6	Total provisional exports corresponding period last year (2+4)	6460	1002	1866	23311	9	70	17531	50249

Disclaimer: The Board neither guarantees the accuracy of the information nor accept any liability whatsoever for any direct or consequential loss arising from the use of this report.