
COFFEE BOARD: BENGALURU

Daily Coffee Market Report Saturday July 24, 2021

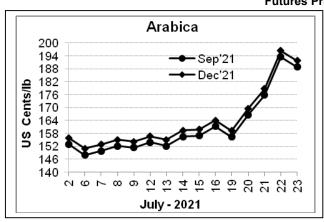
Futures Prices 23.07.2021								
ICE (New York)- Arabica	Price	LIFFE(London) – Robusta Price					
Month	US cents / Ib	Rs/ K g	Month	US \$ / tonne and cents / lb in brackets		Rs/Kg		
Sep – 2021	189.00	310.13	July – 2021	1918	(87.00)	142.76		
Dec - 2021	191.95	314.97	Sep – 2021	1899	(86.14)	141.34		
Mar – 2022	194.05	318.42	Nov – 2021	1907	(86.50)	141.94		

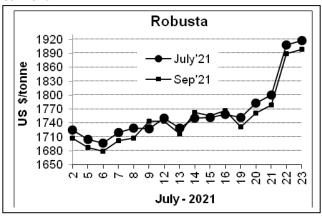
ICO Group Indicator price on 20.07.2021 and previous price in brackets

Other Mil	d Arabica	Robusta			
US Cents/lb	Rs/ K g	US Cents/lb	Rs/ K g		
201.36 (191.05)	330.46 (313.87)	90.25 (95.47)	148.11 (156.85)		



Futures Price Trend





Market Analysis

ICE Arabica coffee prices retreat from a 6- $\frac{1}{2}$ year high as frost risks ease in Brazil and also on Friday settled mixed with robusta climbing to a fresh 3- $\frac{1}{2}$ year high. ICE Sep Arabica coffee closed down 4.65 cents/lb or 2.40% at 189.00 cents/lb. Sep Robusta coffee closed up \$10 or 0.58 % at \$1,899 a tonne.

Differentiale	Ar. Plant. A	Ar.Chy.AB	Rob.Pmt.AB	Rob.Chy.AB	
Differentials:	NY +25 to +30	NY -25 to -30	LIFFE +350 to +400	LIFFE +175 to +200	

ICTA Auction Prices Rs/Kg as on 22.07.2021

Grade	MNEB	AA	PB	Α	AB	В	С	BBB
New Season 2020-2021								
Arabica Plantation		324.00	311.50	320.00				
Arabica Cherry		236.16	180.40	233.00	191.00		157.00	134.50
	RKR	Α	PB	AA	AB	В	С	BBB
Robusta Parchment			145.00		151.50		138.00	132.00
Robusta Cherry		144.00		150.00	136.50			125.50

Raw Coffee Price (Karnataka) as on 24.07.2021 in Rs/50 Kg (New Crop)

Ar.Pmt		Ar.Chy	Rob.Pmt	Rob.Chy	
	12300 - 12700	4700 - 5000	5400 - 6000	3350 - 3450	

	Export update: From 1st January 2021 to 23rd July 2021 (in metric tonnes)								
	INDIAN COFFEE	Ar.Pmt	Ar.Chy	Rob.Pmt	Rob.Chy	Roasted seeds	R&G	Instant	Total
1	Provisional exports (Indian coffee)	29521	8246	16945	94281	32	140	13808	162974
2	Provisional exports corresponding period last year	24182	8413	19719	88846	27	122	7090	148400
3	Provisional re-exports	0	1	0	0	0	1	52789	52791
4	Provisional re-exports corresponding period last year	5	0	0	0	0	0	47306	47311
5	Total provisional exports (1+3)	29521	8247	16945	94282	32	141	66597	215765
6	Total provisional exports corresponding period last year (2+4)	24187	8413	19719	88846	27	122	54396	195711

Disclaimer: The Board neither guarantees the accuracy of the information nor accept any liability whatsoever for any direct or consequential loss arising from the use of this report