
## **COFFEE BOARD: BENGALURU**

Daily Coffee Market Report Tuesday, May 09, 2017

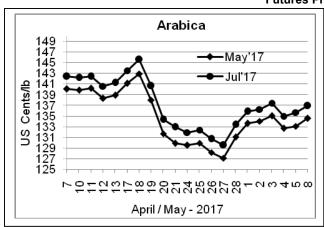
Bully Collect Market Report Tacoday, May 00, 2017									
Futures Prices 08.05.2017									
ICE (New	/ York)- Arabica- US	cents / lb	LIFFE(London) – Robusta -US \$ / tonne and cents / lb in brackets (10 MT contract)						
Month	Price	Prev. Price	Month	Price	Prev. Price				
May – 2017	134.55	133.10	May – 2017	2002 (90.81)	1977 (89.68)				
July – 2017	136.90	135.70	July – 2017	2027 (91.94)	2002 (90.81)				
Sep – 2017	139.20	138.00	Sep – 2017	2045 (92.76)	2019 (91.58)				

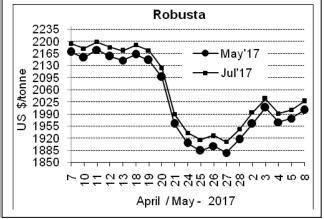
ICO Group Indicator price on 05.05.2017 and previous price in brackets

Other Mil	d Arabica	Robusta			
US Cents/lb Rs/kg		US Cents/lb	Rs/kg		
151.52 (150.90)	214.52 (213.94)	99.12 (98.39)	140.33 (139.50)		



## **Futures Price Trend**





## **Market Analysis**

ICE July arabica coffee futures settled up 1.2 cent, or 0.9 percent, at \$1.369 per lb. July robusta coffee futures settled up \$25, or 1.3 percent, at \$2,027 per tonne.

	Ar. Plant. A	Ar.Chy.AB	Rob.Pmt.AB	Rob.Chy.AB	
Differentials:	NY +16 to +18	NY -20 to -22	LIFFE +525 to +550	LIFFE +80 to +90	

ICTA Auction Prices Rs/Kg as on 27.04.2017

Grade	MNEB	AA	PB	Α	AB	В	С	BBB
Arabica Plantation		226.50	200.50	214.50		190.00	173.66	139.00
Arabica Cherry			150.00				130.00	
	RKR	Α	PB	AA	AB	В	С	BBB
Robusta Parchment								
Robusta Cherry								

Raw Coffee Price (Karnataka) as on 03.05.2017 in Rs/50 kg

Ar.Pmt	Ar.Chy	Rob.Pmt	Rob.Chy		
8000 - 8150	4100	6000 - 6150	3100 - 3350		

Е	Export update: From 1st January 2017 to 08th May 2017 (in metric tonnes)									
	INDIAN COFFEE	Ar.Pmt	Ar.Chy	Rob.Pmt	Rob.Chy	Roasted seeds	R&G	Instant	Total	
1	Provisional exports (Indian coffee)	16279	6863	10535	65654	16	113	15738	115198	
2	Provisional exports corresponding period last year	21768	5751	9620	68374	17	76	7821	113427	
3	Provisional re-exports	0	14	40	0	0	0	23034	23087	
4	Provisional re-exports corresponding period last year	0	0	0	0	0	5	27969	27973	
5	Total provisional exports (1+3)	16279	6877	10575	65654	16	113	38772	138285	
6	Total provisional exports corresponding period last year (2+4)	21768	5751	9620	68374	17	81	35790	141400	

Disclaimer: The Board neither guarantees the accuracy of the information nor accept any liability whatsoever for any direct or consequential loss arising from the use of this report