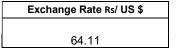
COFFEE BOARD: BENGALURU

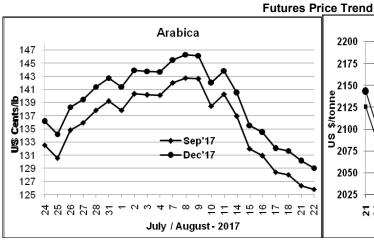
Daily Coffee Market Report Wednesday, August 23, 2017

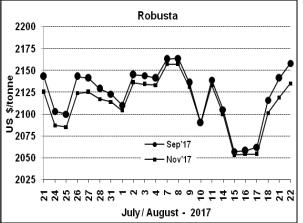
Futures Prices 22.08.2017									
ICE (New	v York)- Arabica- US	cents / lb	LIFFE(London) – Robusta -US \$ / tonne and cents / lb in brackets (10 MT contract)						
Month Price		Prev. Price	Month	Price	Prev. Price				
Sep – 2017	125.85	126.40	Sep – 2017	2158 (97.89)	2141 (97.11)				
Dec – 2017	129.10	130.15	Nov – 2017	2135 (96.84)	2119 (96.12)				
Mar – 2018	132.70	133.70	Jan – 2018	2091 (94.85)	2080 (94.35)				

ICO Group Indicator price on 21.08.2017 and previous price in brackets

Other Mil	d Arabica	Robusta			
US Cents/lb Rs/kg		US Cents/lb	Rs/kg		
144.33 (145.44)	203.99 (205.31)	105.11 (104.18)	148.56 (147.06)		







Market Analysis

ICE December arabica coffee settled down 1.05 cents, or 0.8 percent, at \$1.2910 per lb, after hitting a session low of \$1.2905, its weakest since July 13. November robusta coffee settled up \$16, or 0.8 percent, at \$2,135 per tonne.

	Ar. Plant. A Ar.Chy.AB		Rob.Pmt.AB	Rob.Chy.AB	
Differentials:	NY +18 to +20	NY -15 to -17	LIFFE +475 to +500	LIFFE +40 to +50	

ICTA Auction Prices Rs/Kg as on 17.08.2017

io in the desired in the control was a second to the contr									
Grade	MNEB	AA	PB	Α	AB	В	С	BBB	
Arabica Plantation			179.00			171.00			
Arabica Cherry			149.00		161.50		126.00	112.00	
	RKR	Α	PB	AA	AB	В	С	BBB	
Robusta Parchment									
Robusta Cherry		140.00	134.50	140.50	134.50		130.50	111.00	

Raw Coffee Price (Karnataka) as on 22.08.2017 in Rs/50 kg

Ar.Pmt	Ar.Chy	Rob.Pmt	Rob.Chy		
7475 - 7600	3900 - 4025	6250 - 6450	3250 - 3500		

Е	Export update: From 1st January 2017 to 22nd August 2017 (in metric tonnes)									
	INDIAN COFFEE	Ar.Pmt	Ar.Chy	Rob.Pmt	Rob.Chy	Roasted seeds	R&G	Instant	Total	
1	Provisional exports (Indian coffee)	27100	9172	23106	130421	28	177	35271	225275	
2	Provisional exports corresponding period last year	33128	8758	20307	121759	28	136	15742	199857	
3	Provisional re-exports	0	14	40	0	0	0	35106	35160	
4	Provisional re-exports corresponding period last year	0	0	0	0	0	91	50302	50393	
5	Total provisional exports (1+3)	27100	9185	23145	130421	28	177	70377	260434	
6	Total provisional exports corresponding period last year (2+4)	33128	8758	20307	121759	28	226	66044	250249	

Disclaimer: The Board neither guarantees the accuracy of the information nor accept any liability whatsoever for any direct or consequential loss arising from the use of this report