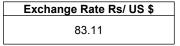
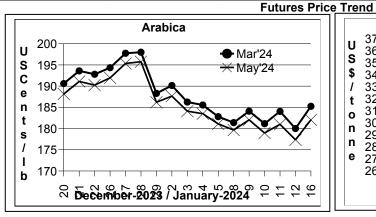
## COFFEE BOARD: BENGALURU Daily Coffee Market Report Wednesday January 17, 2024

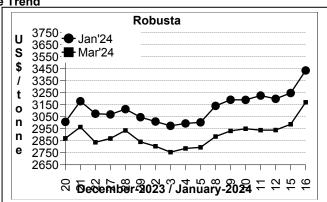
Futures Prices 16.01.2024									
ICE (	New York)- Arabica	Price	LI	LIFFE(London) - Robusta Price					
Month US cents / Ib Rs/Kg			Month	US \$ / to cents / lb i	Rs/Kg				
Mar – 2024	185.25	339.43	Jan – 2024	3435	(155.81)	285.48			
May – 2024	182.05	333.56	Mar – 2024	3170	(143.79)	263.46			
July - 2024	181.80	333.10	May - 2024	3004	(136.26)	249.66			

ICO Group Indicator price on 15.01.2024 and previous price in brackets

Other Mile	d Arabica	Robusta			
US Cents/lb	Rs/Kg	US Cents/lb	Rs/Kg		
198.34 (202.73)	363.41 (370.29)	146.37 (144.74)	268.19 (264.37)		
-			_		







## **Market Analysis**

ICE Coffee prices on Tuesday soared, with March robusta posting a contract high and nearest-futures posting an all-time high. ICE March arabica coffee on Tuesday closed up 5.25 or 2.92% at 185.25 cents/lb. ICE March robusta coffee closed up 183 or 6.13% at \$ 3170/ton.

Differentials:	Ar. Plant. A NY +10 to +12		А	Ar.Chy.AB NY -15 to - 20		Rob.Pmt.AB LIFFE +800 to + 850		Rob.Chy.AB LIFFE +450 to +500	
Differentials:			NY						
ICTA Auction Prices Rs/Kg as on 11.01.2024									
Grade	MNEB	AA	РВ	Α	AB	В	С	BBB	AAA
New Season 2023-2024	1								
Arabica Plantation		385.00		375.00		360.00		265.30	
Grade	MNEB	AA	PB	Α	AB	В	С	BBB	AAA
New Season 2022-2023	3								
Arabica Plantation	330.00		333.00				290.16	255.00	
Arabica Cherry									
	RKR	Α	PB	AA	AB	В	С	BBB	AAA
Robusta Parchment									
Robusta Cherry		294.00	286.00	294.00	285.00		275.00	253.00	
	Paw Coffoo	Drice (Karr	ataka) ac	on 16 01 202	04 in De/50	Ka (Now C	ron)	•	

Raw Collee Frice (Nathataka) as on 16.01.2024 in Rs/50 kg (New Crop)								
Ar.Pmt	Ar.Chy	Rob.Pmt	Rob.Chy					
13800 - 14000	7750 - 7900	11400 - 11600	6900 - 7150					

	Export update: From 1st January 2023 to 31st December 2023 (in metric tonnes)								
	INDIAN COFFEE	Ar.Pmt	Ar.Chy	Rob.Pmt	Rob.Chy	Roasted seeds	R&G	Instant	Total
1	Provisional exports (Indian coffee)	38091	8772	29147	157929	46	405	37029	271420
2	Provisional exports corresponding period last year	35388	8914	29741	190434	121	289	34512	299399
3	Provisional re-exports	6	0	0	0	0	0	105752	105758
4	Provisional re-exports corresponding period last year	0	0	0	0	0	0	99319	99319
5	Total provisional exports (1+3)	38097	8772	29147	157929	46	405	142781	377178
6	Total provisional exports corresponding period last year (2+4)	35388	8914	29741	190434	121	289	133831	398718

Disclaimer: The Board neither guarantees the accuracy of the information nor accept any liability whatsoever for any direct or consequential loss arising from the use of this report.