


COFFEE BOARD: BENGALURU

Daily Coffee Market Report Thursday January 27, 2022

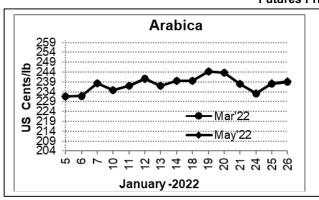
Daily Contro market Report Than Cally Canada y 21, 2022								
Futures Prices 26.01.2022								
ICE (New York)- Arabica	Price	LIFFE(London) – Robusta Price					
Month US cents / Ib		Rs/Kg	Month	US \$ / tonne and cents / lb in brackets	Rs/Kg			
Mar – 2022	238.90	393.75	Mar - 2022	2218 (100.61)	165.82			
May – 2022	239.25	394.33	May - 2022	2191 (99.38)	163.80			
July – 2022	238.45	393.01	July - 2022	2181 (98.93)	163.05			

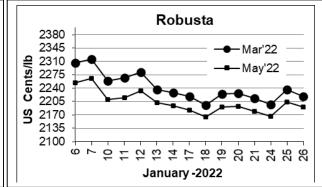
ICO Group Indicator price on 25.01.2022 and previous price in brackets

Other Mile	d Arabica	Robusta			
US Cents/lb Rs/Kg		US Cents/lb	Rs/Kg		
274.63 (269.77)	452.64 (443.64)	109.75 (106.94)	180.89 (175.97)		









Market Analysis

ICE Coffee prices on Wednesday settled mixed, Arabica coffee closes moderately higher on tight supplies. ICE March Arabica coffee closed up 1.00 cents/lb or 0.42% at 238.90 cents/lb. Robusta was under pressure Wednesday after Citigroup projected that Vietnam's 2022/23 coffee crop. Mar Robusta coffee closed down \$19 or 0.85% at \$2,218 a tonne.

Differentials:	Ar. Plant. A	Ar.Chy.AB	Rob.Pmt.AB	Rob.Chy.AB	
	NY +8 to +10	NY -50 to -55	LIFFE +150 to +200	LIFFE -50 to -75	

ICTA Auction Prices Rs/Kg as on 20.01.2022

Grade	MNEB	AA	PB	Α	AB	В	С	BBB	AAA
New Season 2021-202									
Arabica Plantation	402.00	404.50	386.16	397.00		390.00	374.00		
Arabica Cherry									
	RKR	Α	PB	AA	AB	В	С	BBB	AAA
Robusta Parchment									
Robusta Cherry									

Raw Coffee Price (Karnataka) as on 25.01.2022 in Rs/50 Kg (New Crop)

Ar.Pmt	Ar.Chy	Rob.Pmt	Rob.Chy		
15750 - 15950	7000 - 7150	7000 - 7100	3800 - 3950		

	Export update: From 1st January 2021 to 31st December 2021 (in metric tonnes)								
	INDIAN COFFEE	Ar.Pmt	Ar.Chy	Rob.Pmt	Rob.Chy	Roasted seeds	R&G	Instant	Total
1	Provisional exports (Indian coffee)	37929	12524	29375	194558	91	276	29901	304655
2	Provisional exports corresponding period last year	30476	11798	28572	135883	62	253	16878	223921
3	Provisional re-exports	0	3	0	0	0	3	93185	93191
4	Provisional re-exports corresponding period last year	5	0	0	0	0	2	82459	82467
5	Total provisional exports (1+3)	37929	12526	29375	194558	91	279	123087	397846
6	Total provisional exports corresponding period last year (2+4)	30481	11798	28572	135883	62	255	99337	306388

Disclaimer: The Board neither guarantees the accuracy of the information nor accept any liability whatsoever for any direct or consequential loss arising from the use of this report