COFFEE BOARD: BENGALURU

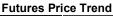
Daily Coffee Market Report Friday, June 16, 2017

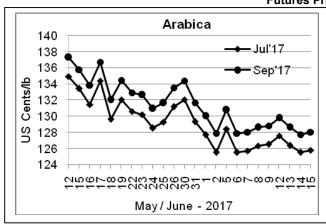
Futures Prices 15.06.2017									
ICE (Ne	w York)- Arabica- US (cents / lb	LIFFE(London) – Robusta -US \$ / tonne and cents / lb in brackets (10 MT contract)						
Month Price		Prev. Price	Month	Price	Prev. Price				
July – 2017	125.80	125.55	July – 2017	2090 (94.80)	2038 (92.44)				
Sep – 2017	128.05	127.75	Sep – 2017	2105 (95.48)	2056 (93.26)				
Dec – 2017	131.45	131.15	Nov – 2017	2080 (94.35)	2037 (92.40)				

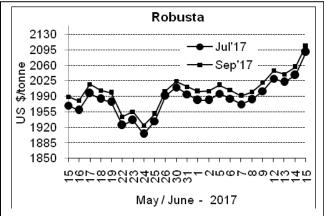
ICO Group Indicator price on 14.06.2017 and previous price in brackets

Other Mil	Robusta			
US Cents/lb Rs/kg		US C	ents/lb	Rs/kg
144.80 (145.41)	205.20 (206.16)	101.70	(101.00)	144.12 (143.20)

Exchange Rate Rs/ US \$				
64.28				







Market Analysis

ICE September arabica coffee futures settled up 0.3 cent, or 0.2 percent, at \$1.2805 per lb. September robusta coffee futures closed up \$49, or 2.4 percent, to \$2,105 tonne, near the session high of \$2,110, the highest on a continuation chart since April 21.

	Ar. Plant. A	Ar.Chy.AB	Rob.Pmt.AB	Rob.Chy.AB
Differentials:	NY +15 to +18	NY -20 to -25	LIFFE +550 to +575	LIFFE +100 to +125

ICTA Auction Prices Rs/Kg as on 09.06.2017

Grade	MNEB	AA	PB	Α	AB	В	С	BBB
Arabica Plantation		219.00		208.00		175.00		115.00
Arabica Cherry					154.50		130.00	115.00
	RKR	Α	PB	AA	AB	В	С	BBB
Robusta Parchment	157.00		150.50	161.00	152.50		131.00	112.76

Raw Coffee Price (Karnataka) as on 14.06.2017 in Rs/50 kg

Ar.Pmt		Ar.Chy	Rob.Pmt	Rob.Chy	
	7600 - 7750	4000 - 4150	6050 - 6250	3050 - 3300	

Е	Export update: From 1st January 2017 to 15th June 2017 (in metric tonnes)									
	INDIAN COFFEE	Ar.Pmt	Ar.Chy	Rob.Pmt	Rob.Chy	Roasted seeds	R&G	Instant	Total	
1	Provisional exports (Indian coffee)	21795	8165	15894	89355	19	122	22173	157523	
2	Provisional exports corresponding period last year	27692	7663	14587	91402	18	83	10982	152427	
3	Provisional re-exports	0	14	40	0	0	0	26776	26830	
4	Provisional re-exports corresponding period last year	0	0	0	0	0	48	36397	36445	
5	Total provisional exports (1+3)	21795	8179	15934	89355	19	122	48950	184353	
6	Total provisional exports corresponding period last year (2+4)	27692	7663	14587	91402	18	131	47379	188872	

Disclaimer: The Board neither guarantees the accuracy of the information nor accept any liability whatsoever for any direct or consequential loss arising from the use of this report