COFFEE BOARD: BENGALURU

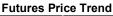
Daily Coffee Market Report Wednesday January 24, 2018

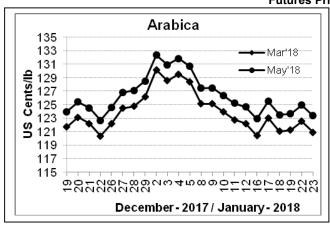
Daily Conco market Report Trouncouldy Canada y 2 1, 2010								
Futures Prices 23.01.2018								
ICE (Ne	w York)- Arabica- US (cents / lb	LIFFE(London) – Robusta -US \$ / tonne and cents / lb in brackets (10 MT contract)					
Month	Price	Prev. Price	Month	Price	Prev. Price			
Mar – 2018	120.95	122.55	Jan – 2018	1769 (80.24)	1783 (80.88)			
May – 2018	123.40	125.00	Mar – 2018	1749 (79.33)	1767 (80.15)			
July – 2018	125.75	127.35	May - 2018	1734 (78.65)	1751 (79.42)			

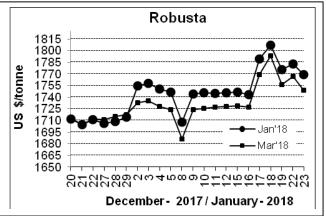
ICO Group Indicator price on 22.01.2018 and previous price in brackets

Other Mil	d Arabica	Robusta			
US Cents/lb	Rs/kg	US Cents/lb	Rs/kg		
137.08 (135.99)	192.72 (191.54)	89.85 (89.16)	126.32 (125.58)		

Exchange Rate Rs/ US \$					
63.77					







Market Analysis

ICE March Arabica coffee futures settled down 1.60 cents at 120.95 cents/lb. March robusta coffee futures settled down \$18 at \$1,749 a tonne.

Ar. Pla		ant. A	nt. A Ar.Chy.AB		Rob.Pr	nt.AB	Rob.Chy.AB			
Differentials:	NY +15 to +18		NY -20 to -25		LIFFE +550 to +600		LIFFE +100 to +140			
ICTA Auction Prices Rs/Kg as on 18.01.2018										
Grade	MNEB	AA	PB	Α	AB	В	С	BBB		
Arabica Plantation			164.00			162.00	143.00			
Arabica Cherry										
	RKR	Α	PB	AA	AB	В	С	BBB		
Robusta Parchment					140.00					
Robusta Cherry			124.00	133.00						

Raw Coffee Price (Karnataka) as on 22.01.2018 in Rs/50 kg (New Crop)

Ar.Pmt		Ar.Chy	Rob.Pmt	Rob.Chy	
	7100 - 7300	3650 - 3900	5450 - 5600	2800 - 2950	

Е	Export update: From 1 st January 2018 to 23 rd January 2018 (in metric tonnes)								
	INDIAN COFFEE	Ar.Pmt	Ar.Chy	Rob.Pmt	Rob.Chy	Roasted seeds	R&G	Instant	Total
1	Provisional exports (Indian coffee)	2486	915	752	7220	3	14	2820	14210
2	Provisional exports corresponding period last year	1141	982	1112	5844	0	20	1835	10934
3	Provisional re-exports	0	0	0	0	0	0	3376	3376
4	Provisional re-exports corresponding period last year	0	0	0	0	0	0	4583	4583
5	Total provisional exports (1+3)	2486	915	752	7220	3	14	6196	17586
6	Total provisional exports corresponding period last year (2+4)	1141	982	1112	5844	0	20	6418	15518

Disclaimer: The Board neither guarantees the accuracy of the information nor accept any liability whatsoever for any direct or consequential loss arising from the use of this report