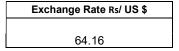
COFFEE BOARD: BENGALURU

Daily Coffee Market Report Friday February 09, 2018

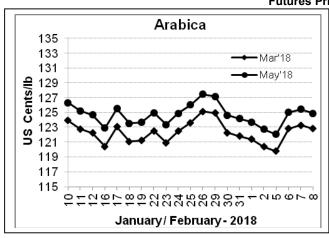
Futures Prices 08.02.2018									
ICE (New	/ York)- Arabica- US	cents / lb	LIFFE(London) – Robusta -US \$ / tonne and cents / Ib in brackets (10 MT contract)						
Month	Price	Prev. Price	Month	Price	Prev. Price				
Mar – 2018	122.85	123.30	Mar – 2018	1793 (81.33)	1786 (81.01)				
May – 2018	124.90	125.45	May – 2018	1768 (80.20)	1761 (79.88)				
July – 2018	127.15	127.70	July – 2018	1791 (81.24)	1787 (81.06)				

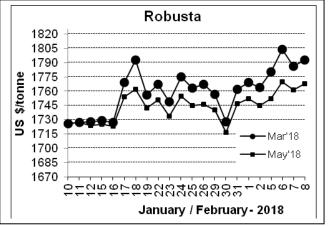
ICO Group Indicator price on 07.02.2018 and previous price in brackets

Other Mil	d Arabica	Robusta			
US Cents/lb Rs/kg		US Cents/lb	Rs/kg		
138.87 (138.19)	196.43 (195.41)	89.36 (89.43)	126.40 (126.46)		



Futures Price Trend





Market Analysis

Coffee Futures settle mixed. ICE March Arabica coffee futures settled down on Thursday 0.45 cents at 122.85 cents/lb, weighed down by currency pressures and producer hedging, also by a weakening in the Brazilian real, which improves local currency returns on dollar-traded commodities like coffee and encourages more selling. March robusta coffee futures settled up \$7 at \$1,793 a tonne.

	Ar. Plant. A	Ar.Chy.AB	Rob.Pmt.AB	Rob.Chy.AB					
Differentials:	NY +15 to +18	NY -15 to -20	LIFFE +700 to +750	LIFFE +130 to +150					
ICTA Auction Prices Rs/Kg as on 01.02.2018									

Grade	MNEB	AA	PB	Α	AB	В	С	BBB
Arabica Plantation		205.00	175.00	193.50		170.26	152.00	
Arabica Cherry		187.00	148.00	183.00	152.00		111.00	100.00
	RKR	Α	PB	AA	AB	В	С	BBB
Robusta Parchment			129.00		138.00			
Robusta Cherry		128.80						

Е	Export update: From 1st January 2018 to 08th February 2018 (in metric tonnes)								
	INDIAN COFFEE	Ar.Pmt	Ar.Chy	Rob.Pmt	Rob.Chy	Roasted seeds	R&G	Instant	Total
1	Provisional exports (Indian coffee)	4463	1668	1206	15795	7	29	4881	28050
2	Provisional exports corresponding period last year	2964	1619	1719	12668	4	40	2823	21837
3	Provisional re-exports	0	0	0	0	0	0	6750	6750
4	Provisional re-exports corresponding period last year	0	14	0	0	0	0	8444	8458
5	Total provisional exports (1+3)	4463	1668	1206	15795	7	29	11632	34800
6	Total provisional exports corresponding period last year (2+4)	2964	1633	1719	12668	4	40	11267	30295

Disclaimer: The Board neither guarantees the accuracy of the information nor accept any liability whatsoever for any direct or consequential loss arising from the use of this report