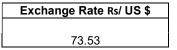


COFFEE BOARD: BENGALURU Daily Coffee Market Report Monday September 13, 2021

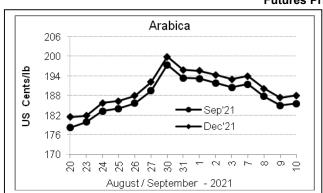
Futures Prices 10.09.2021									
ICE (New York)- Arabica F	Price	LIFFE(London) – Robusta Price						
Month	US cents / lb	Rs/Kg	Month	US \$ / tonne and cents / lb in brackets	Rs/Kg				
Sep – 2021	185.60	300.87	Sep – 2021	2048 (92.90) 150.59				
Dec – 2021	188.05	304.84	Nov – 2021	2048 (92.90) 150.59				
Mar – 2022	190.75	309.22	Jan - 2022	2038 (92.44) 149.85				

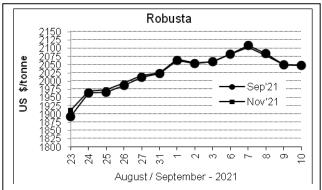
ICO Group Indicator price on 09.09.2021 and previous price in brackets

Other Mil	d Arabica	Robusta			
US Cents/lb Rs/Kg		US Cents/lb	Rs/Kg		
221.07 (220.50)	358.37 (358.80)	101.83 (103.33)	165.07 (168.14)		



Futures Price Trend





Market Analysis

ICE Coffee prices on Friday settled mixed as they consolidated above Thursday's lows when arabica fell to a 2-week low and robusta dropped to a 1-week low. ICE Dec Arabica coffee closed up 0.60 cents/lb or 0.32% at 188.05 cents/lb. Robusta on Wednesday climbed to a 4-year high on concern about supplies from Vietnam, the world's largest robusta producer. Nov Robusta coffee closed down \$2 or 0.10% at \$2,048 a tonne.

Differentials:	Ar. Plant. A	Ar.Chy.AB	Rob.Pmt.AB	Rob.Chy.AB	
	NY +25 to +30	NY -30 to -35	LIFFE +250 to +300	LIFFE +50 to +75	

ICTA Auction Prices Rs/Kg as on 08.09.2021

· · · · · · · · · · · · · · · · · · ·									
Grade	MNEB	AA	PB	Α	AB	В	С	BBB	
New Season 2020-202	:1								
Arabica Plantation			363.00						
Arabica Cherry		284.00	216.00	284.00	240.00			151.50	
	RKR	Α	PB	AA	AB	В	С	BBB	
Robusta Parchment			150.00				147.00	135.00	
Robusta Cherry								133.30	

Raw Coffee Price (Karnataka) as on 10.09.2021 in Rs/50 Kg (New Crop)

Ar.Pmt		Ar.Chy	Rob.Pmt	Rob.Chy	
	13250 - 13350	5600 - 5750	6000 - 6100	3450 - 3550	

	Export update: From 1st January 2021 to 10th September 2021 (in metric tonnes)								
	INDIAN COFFEE	Ar.Pmt	Ar.Chy	Rob.Pmt	Rob.Chy	Roasted seeds	R&G	Instant	Total
1	Provisional exports (Indian coffee)	32960	8977	21352	123526	44	178	17187	204224
2	Provisional exports corresponding period last year	26986	9207	23208	105324	28	177	9562	174491
3	Provisional re-exports	0	1	0	0	0	1	64606	64608
4	Provisional re-exports corresponding period last year	5	0	0	0	0	1	58341	58347
5	Total provisional exports (1+3)	32960	8978	21352	123527	44	180	81793	268832
6	Total provisional exports corresponding period last year (2+4)	26991	9207	23208	105324	28	178	67903	232838

Disclaimer: The Board neither guarantees the accuracy of the information nor accept any liability whatsoever for any direct or consequential loss arising from the use of this report