
COFFEE BOARD: BENGALURU

Daily Coffee Market Report Wednesday March 17, 2021

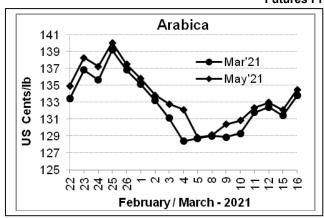
Futures Prices 16.03.2021									
ICE (New York)- Arabica	Price	LIFFE(London) – Robusta Price						
Month US cents / Ib		Rs/Kg	Month	US \$ / tonne and cents / lb in brackets		Rs/ K g			
Mar - 2021	133.80	214.48	Mar – 2021	1391	(63.09)	101.14			
May - 2021	134.50	215.60	May - 2021	1406	(63.78)	102.23			
July - 2021	136.45	218.73	July – 2021	1430	(64.86)	103.98			

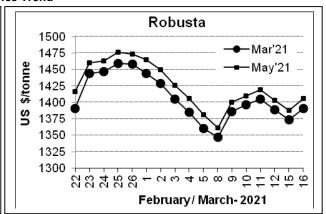
ICO Group Indicator price on 15.03.2021 and previous price in brackets

Other Mile	d Arabica	Robusta				
US Cents/lb	Rs/ K g	US Cents/lb	Rs/ K g			
168.68 (169.89)	270.39 (272.22)	73.61 (74.03)	118.00 (118.62)			



Futures Price Trend





Market Analysis

ICE Coffee prices on Tuesday settled moderately higher, with arabica climbing to a 2-week high on signs of tighter U.S. coffee supplies. ICE May Arabica coffee closed up 2.40 cents/lb or 1.82% at 134.50 cents/lb and ICE May Robusta coffee closed up at \$18 or 1.30% at \$1,406 a tonne.

Diffe we walled a	Ar. Plant. A	Ar.Chy.AB	Rob.Pmt.AB	Rob.Chy.AB
Differentials:	NY +35 to +37	NY -20 to -25	LIFFE +575 to +600	LIFFE +300 to +325

ICTA Auction Prices Rs/Kg as on 10.03.2021

Grade	MNEB	AA	PB	A	AB	В	С	BBB
New Season 2020-202								
Arabica Plantation		280.00	229.00	258.00		233.00		
Arabica Cherry								
	RKR	Α	PB	AA	AB	В	С	BBB
Robusta Parchment								
Robusta Cherry								

Raw Coffee Price (Karnataka) as on 16.03.2021 in Rs/50 Kg (New Crop)

· · · · · · · · · · · · · · · · · · ·						
Ar.Pmt	Ar.Chy	Rob.Pmt	Rob.Chy			
9850 - 10200	3900 - 4000	5200 - 5400	2950 - 3100			

	Export update: From 1st January 2021 to 16th March 2021 (in metric tonnes)								
	INDIAN COFFEE	Ar.Pmt	Ar.Chy	Rob.Pmt	Rob.Chy	Roasted seeds	R & G	Instant	Total
1	Provisional exports (Indian coffee)	11710	3654	3959	30176	12	56	9111	58678
2	Provisional exports corresponding period last year	9759	3771	5580	32611	18	47	2597	54382
3	Provisional re-exports	0	1	0	0	0	0	15316	15318
4	Provisional re-exports corresponding period last year	5	0	0	0	0	0	21089	21094
5	Total provisional exports (1+3)	11710	3656	3959	30177	12	56	24428	73996
6	Total provisional exports corresponding period last year (2+4)	9764	3771	5580	32611	18	47	23686	75476

Disclaimer: The Board neither guarantees the accuracy of the information nor accept any liability whatsoever for any direct or consequential loss arising from the use of this report