

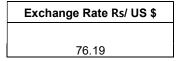
# COFFEE BOARD: BENGALURU

Daily Coffee Market Report Friday December 17, 2021

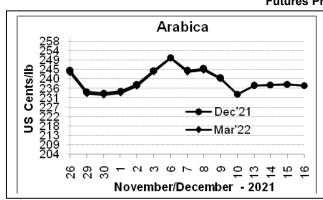
	Daily Conce market Report i Hady December 17, 2021										
	Futures Prices 16.12.2021										
ICE (	New York)- Arabica	Price	LIFFE(London) – Robusta Price								
Month US cents / Ib		Rs/Kg	Month	US \$ / tonne and cents / Ib in brackets	Rs/Kg						
Dec - 2021	236.95	398.00	Jan - 2022	2431 (110.27)	185.22						
Mar – 2022	236.85	397.84	Mar - 2022	2299 (104.28)	175.16						
May - 2022	237.00	398.09	May - 2022	2263 (102.65)	172.42						

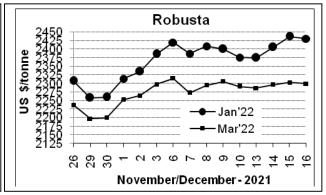
ICO Group Indicator price on 15.12.2021 and previous price in brackets

Other Mild Arabica				Robusta				
US Cents/lb		Rs/Kg	Ü	6 Cents/lb		Rs/Kg		
272.32 (272.07 ) 457.42 (456.22)		111	.84 (111.79	9)	187.86 (187.45)			



#### **Futures Price Trend**





## **Market Analysis**

ICE Coffee prices on Thursday slips after Conab raises its Brazil 2021 coffee production estimate to 31.4 mln bags from 30.7 mln bags forecast in Sep also robusta raised to a record 16.3 mln bags from a Sep forecast of 16.1 mln bags. ICE March Arabica coffee closed down 0.45 cents/lb or 0.19% at 236.85 cents/lb. Jan Robusta coffee closed down \$6 or 0.25% at \$2,431 a tonne.

Differentials:	Ar. Plant. A	Ar.Chy.AB	Rob.Pmt.AB	Rob.Chy.AB
	NY +5 to +8	NY -60 to -70	LIFFE +100 to +150	LIFFE -25 to -50

### ICTA Auction Prices Rs/Kg as on 09.12.2021

•									
Grade	MNEB	AA	PB	Α	AB	В	С	BBB	AAA
New Season 2020-202									
Arabica Plantation			360.00	36400		345.00	305.30	190.00	
Arabica Cherry					272.00				
	RKR	Α	PB	AA	AB	В	С	BBB	AAA
Robusta Parchment									
Robusta Cherry		158.00	153.50	166.90	155.00		151.00	144.00	

## Raw Coffee Price (Karnataka) as on 16.12.2021 in Rs/50 Kg (New Crop)

Ar.Pmt	Ar.Chy	Rob.Pmt	Rob.Chy	
14800 - 15400	6350 - 6750	6100 - 6350	3650 - 3900	

	Export update: From 1st January 2021 to 16th December 2021 (in metric tonnes)								
	INDIAN COFFEE	Ar.Pmt	Ar.Chy	Rob.Pmt	Rob.Chy	Roasted seeds	R&G	Instant	Total
1	Provisional exports (Indian coffee)	37195	11982	28184	184833	83	252	27931	290461
2	Provisional exports corresponding period last year	29732	11377	28272	134297	56	243	15095	219073
3	Provisional re-exports	0	3	0	0	0	2	87997	88002
4	Provisional re-exports corresponding period last year	5	0	0	0	0	2	79847	79854
5	Total provisional exports (1+3)	37195	11985	28184	184833	83	255	115928	378464
6	Total provisional exports corresponding period last year (2+4)	29737	11377	28272	134298	56	245	94942	298927

Disclaimer: The Board neither guarantees the accuracy of the information nor accept any liability whatsoever for any direct or consequential loss arising from the use of this report